2012 Bicycles







39 Years and still rollin' strong!

SINCE 1973 5627 University Way NE Seattle, WA 98105 206-527-4822 Fax 206-527-8931

Why buy a bike, when you can buy a whole bike shop?

"Buy a shop? Me?", you ask. Yes, you. That's the best advice that you can get when you are shopping for a bicycle. What it means is the difference between shops is greater than the difference between bike brands.

Our philosophy is that when you choose your bicycle, you should choose it based on the folks who will not only build your bicycle, but also those who will help you get comfortable on the bike, as well as provide service down the road as you need it.

Have you heard of us?

If you've heard of us, it's not because you saw us in an expensive magazine advertisement, or glossy magazine product review. Magazine ads and reviews take a lot of time and money, and don't improve a company's product or service. We use what's called a 'product focused' business model. This simply means that we choose to focus our efforts (and money) on developing new products and improving our existing products. We also choose to work directly with our customers (no dealers or distributors). This provides us with direct, immediate feedback, and helps us improve our product in a more effective manner. Another plus for the customer is that our pricing can be extremely competitive, as there is no middle man.

If you've heard of us, we hope it's because someone

you ran into along the way....a friend or an acquaintance perhaps....recommended our shop. (Many thanks to all of you who are getting the word out.)

We feel that a recommendation from a friend or acquaintance is much better than recommendation from a magazine. This is why we focus our efforts on making topnotch products, and satisfying our customers rather than 'getting press.'

Who are we?

As you look through our 2012 catalog, you'll notice that we manufacture more than just bikes. You'll notice that we write software, manufacture highly specialized bicycle parts, and made our own phenomenal adjustable fitting machine. All of these products were designed, engineered, and produced right here in our shop by people who have dedicated their lives to the bicycle business.

A lot of people are surprised when they learn that we are a small crew of people, fitting, selling, manufacturing, and servicing bicycles all in one shop in Seattle's University District. The truth is, the talented people that work here do it because of their love for bicycles and our customers who ride them. Everyone here is a long-term employee with at least two years here. We have several employees who are approaching the 'decade' mark with the shop, and some who have been here even longer.

When you buy a bicycle from us, you're buying the whole shop. We promise to do our best to make that the best value of all!

Thanks for reading, and have a great 2012 season!



The best value in the industry

How is value built in to a hand-built, custom bicycle frame? Built into the price of any product are all of the expenses incurred during it's production. This includes mistakes, inefficiency, building payments, machinery, labor, shipping, etc.... The less a company spends on these things, the less they have to charge for the final product. Paying attention to our expenses and investing in good people has resulted in the ability to sell custom bicycle frames for almost 1/2 the price of the competition.

How'd they do that?

How can R+E Cycles hand-build custom bicycle frames in Seattle for less than \$1,000? Believe me, that's a question that our competition is asking as well. I could write a book on everything we did to make this a reality, but here are a few of the basic concepts we applied.

One thought here: What if every employee who touched the bike added value to it? In other words, get rid of inefficient inventory movements and procedures that just cost time.

<u>0% defect rate:</u>

Whether you realize it or not, you're paying for mistakes made during production. In the old days in our shop, we built bikes in a mass production fashion. This is the way most medium sized companies like ours still build today. Bikes were moved around the shop in batches (movement is a wasted labor that adds no value). One guy did welding, the next did braze-ons, then someone else did machining etc... Inevitably, the wrong braze-ons would end up on a frame or paperwork got mixed up and someone got the wrong paint color etc... These situations required re-working the defective bike(s). Re-working stops new production, and adds lots of time over a year to building frames (while adding no quality or value). Over the long haul, all of the bikes were more expensive than they needed to be if the defects wouldn't have happened. If we could achieve a 0% defect rate, we could save you (and us) lots of money.

We've discovered that having one builder complete the frame entirely from start to finish guarantees an almost 0% defect rate. Now at R+E Cycles, one builder works from one piece of paper, on one frame, completing everything on it before moving to the next frame.

No Cash Calls:

Most people think that hand-building one frame at a time has to be expensive because....well....it always has been in the past. For this reason, mid-sized bicycle companies will spend hundreds of thousands, or even millions of dollars on machinery to mass-produce bicycles. Those machines are designed for mass-production factories, and make custom building very hard (ie. expensive) to do. The payments to the bank add greatly to the cost of a bicycle as those 'cash calls' come every month, and believe me, those costs are passed on to you. No payments to the bank for equipment = lower bicycle prices.

A new way to make bicycles:

The goal was to blend the efficient aspects of mass-production while reverting back to that 'one-frame-at-a-time' method of the old days. At the same time, we didn't want to incur a bunch of debt to the bank. There were also no machines produced that were designed to do what we envisioned. Most machines are enormous, expensive and wouldn't even fit into our door.

Enter Creativity:

We have some of the most creative minds that I've had the pleasure to work with here at R+E Cycles. In 2005, we decided to use that creativity to save you thousands of dollars and build our own machines, and go back to the 'one builder - one bike' method.

Over the last 6 years, we've used our collective experience and talents to create a one-of-a-kind frame shop that achieves mass-production efficiency in a one-at-a-time custom frame shop. This is possible with the use of small machines that we've designed and built ourselves (for much, much less \$\$ than the big machines the other guys buy). Most folks think that's impossible, but if you know me well, you know that "impossible just takes a bit more time is all". Our Youtube video shows some of the process (building a custom bicycle) if you want to view it.

For more info on our frame building facility, download our February 2006 newsletter from the archives on the website. www.rodcycle. com/download_news.html

Big Flashy Digs:

Now, of course I'd love to buy a great big new building, but the fact is that the one we've been in for 39 years now works just fine and we own it. To buy a bigger one would cost us lots of money and that, of course, would end up ultimately costing you money. So, as long as Seattle will have us, we'll be right here at 5627 University Way NE, Seattle WA. Building bicycles doesn't require Big Flashy Digs anyway.

These are just a few of the philosophies that we've employed to maximize the value of our Rodriguez bicycles. Shop around, and I'll think you'll agree that we've created something unique.....U.S. made, handbuilt bikes that anyone can afford. You can pay more, but we guarantee you will NOT get a better bike.

If you'd like to visit our shop and see us in action, we'd love to have you. We give tours of the facility all the time and you are welcome any time. Thanks for reading, and now on with the bikes!

-Dan



Can't afford a whole bike, but your frame doesn't fit well? Maybe you have a bike with great parts but a horrible aluminum bridge truss of a frame?

Well, how about ordering a Rodriguez frame/fork to hang those old parts on?

Here's the price listing. See the model pages for the frame's description and options:

Frames

Road frames:

Shiftless Reynolds 725 frame	\$799
Rainier Reynolds 725 frame	\$1,149
Rainier OX Platinum frame	\$1,599
Rainier Light S3 frame	\$2,199
Competition Reynolds 725 frame	\$1,099
Competition OX Platinum frame	\$1,549
Competition S3 frame	\$2,149
Outlaw Ultra-light S3 frame	.\$2,699
Custom Titanium frame	.\$2,999
Custom Titanium SL frame	.\$3,399

Cyclocross:

Cyclocross Reynolds 725 frame	\$1,199
Cyclocross OX Platinum frame	.\$1,699
Touring Frames	
Adventure Reynolds 725 frame	\$1,199
Adventure OX Platinum	.\$1,699
UTB Reynolds 725 frame	.\$1,299
UTB OX Platinum frame	.\$1,799
Adventure Titanium frame	.\$3,199

Rohloff Ready single frames:

Make-shift Sport (Rohloff Ready)	\$1,499
Make-shift Tour (Rohloff Ready)	\$1,599
Make-shift Titanium (Rohloff Ready).	.\$3,699

<u>Tandem frames:</u>

Custom Toucan ST tandem frame\$1,799
Custom Classic tandem frame (round)\$1,999
Custom Classic tandem frame (oval) \$2,199
Custom tandem ultra-light\$3,199
Custom Titanium tandem frame\$6,999

Specialty frames (include all S&S C	<u> Couplings):</u>
6-pack Micro-folder w/fork	\$3,599
6-pack Titanium w/fork	\$7,499
8-ball frame	\$5,199
8-ball Titanium frame	\$13,299

Forks

	w/frame	Purchased
<u>Road Forks:</u>	purchase	separately
Rodriguez Lugged Crown (650 or 700c)	\$75	\$160
Rainier Carbon Long Reach (650 or 700	c) \$200	\$350
Easton EC70 Short Reach (700c only)	\$200	N/A
Enve 2.0 Short Reach (700c only)	\$290	N/A
Alpha Q GS20 (650c only)	\$125	\$200
Full Custom Steel Fork	from \$400	from \$670

Touring/Cyclocross Forks:

Steel Tandem/Touring fork (26" or 700	Jc) \$125	\$225
Aluminum Touring/Cross fork (26" or	700c)\$175	\$275
Easton EC70 Short Reach (700c only)) \$200	N/A
Hand-built 29'r fork	\$280	\$430
Full Custom Touring/Cross fork	from \$450fra	om \$700

<u>Tandem Forks</u>

Production Steel tandem fork	\$125	\$225
Custom Ultra-light tandem fork		
Custom 29'r tandem fork		

Single Bike Frames

Rodriguez road, touring and cyclocross frames come stock in 18 sizes, 4 different stock and jobs, and your choice of 9 different decal options.

- Make your Rodriguez fly with our <u>Travel Option</u> just \$700
- Paint your new Rodriguez a custom color from just \$100 extra
- Any custom size for your new Rodriguez is just \$100 extra

Tandem Bike Frames

Rodriguez tandem frames include FREE custom sizing in 2012. Also, you get your choice of 4 different stock paint jobs, and your choice of 9 different decal options.

- Rodriguez ST tandem <u>Travel Option</u> from \$1,699
- Rodriguez Classic tandem <u>Travel Option</u> from \$1,999
- Paint your new Rodriguez a custom color from just \$100 extra

Read Travel Page for S&S coupling travel options on any Rodriguez Frame.

FIT TO FINISH QUIZ

Just a few questions:

How many bike shops do you know of that have 39 years of custom fitting bicycles and a staff with over 160 years of combined professional experience in the industry?

Make your list.....pretty short right?

Now, of those shops....how many of them actually build the bicycles they sell?

I know....the list just got shorter right?

Now, how many of them can guarantee a 4-week turnaround for any bike year round?

Hold on, I'm not done yet. How many of those shops wrote the software and built the fitting cycle that they use to perform their bicycle fitting services?

Wouldn't it be great if the professional who performed your fitting work introduced you to the person who will be designing your frame? Wouldn't it be great if the person who designed your frame was the same person who designed the fitting system? Wouldn't it be even greater if you got to meet everyone who would be creating your new bike in person? The frame builder, the painter, the assembler, even the machinist who makes your custom braze-ons? What if they all worked at the same place that you bought your bike, and you could tour the entire shop any time you wanted?

At R+E Cycles, we've learned that efficiency and accuracy are all related to proximity. Fit to Finish means that your bike never leaves our building during manufacturing.

For instance: if I have a question about the fit on a bike design that I'm working on, I can just ask the fitter. If the frame builder has a question for me about a drawing, they can just ask me. If the painter has a question about the paint, she can ask the salesperson. All of this can happen instantly without anyone leaving the building, or leaving a message. This assures you that your bike is built efficiently without guess work on anyone's part.

Fit to finish at R+E Cycles

Budget Busting!

While putting together this year's catalog, I was surprised at how many complete bicycle options under the price of \$2,500 that we are offering this year:

At a glance

Complete, ready to ride, made in Seattle U.S.A.

Rodriguez hand-built bicycles for Under \$2,500

Shiftless	\$1,499	Page 22
Rainier Limited	\$1,499	Page 14
Competition Cat4	\$1,899	Page 20
Adventure Basic	\$1,999	Page 8
UTB Basic	\$2,099	Page 10
UTB Basic	Ψ , -	

Why Pay More?

At R+E Cycles, we strive to give our customers more for their money. Several companies in the industry offer hand-made bicycles, but none offer them at the prices that we do. A lot of companies are selling bikes built over seas at the prices of our bikes. Our commitment to efficiency, low advertising costs, direct sales approach, and skilled professional staff allow us to bring to the market place bicycles that sell for 20% to 60% <u>LESS</u> than other hand-made brands.

You can pay more, but you will not get a better bicycle than a Rodriguez! Need more convincing? Ask our customers. Visit our online

customer scrapbook at

www.rodcycle.com today! Rodríguez

MAKESHIFT At Rodriguez Bicycles, we know Rohloff equipped bikes. Over the last several

years, the MakeShift line of custom Rodriguez bicycles have become a stan-

dard of sorts in the industry, and one of our better selling models. We've developed and manufacture specific braze-on fittings, dropouts, and other unique exclusive features (like our stem mounted shifter doohickey) that make our Rohloff equipped bicycles something special. Our customers find our bikes easier to use and travel with. A lot of Rodriguez MakeShift customers select the travel upgrade for ease of taking their bike on vacation with them. Just like all Rodriguez bicycles, the MakeShift series is guaranteed to fit comfortably.



Rodriguez Bicycle Company builds the highest quality Rohloff equipped custom bicycles for less money than any other manufaturer in the United States. We have years of Rohloff experience that's built into every MakeShift we hand-build right here in Seattle. Our bicycles are guaranteed to fit more comfortably and last a lifetime.



FULL BIKE FROM \$2,999



Low-Roller \$2,999 or \$3,699 (Travel version)

Frame Fork Shift Levers Brake Levers Brakes Bottom Bracket Cranks Rear Hub Front Hub Rims Spokes Wheels Tires Handlebar Head Set Bar tape Seat post Seat

Reynolds 725 Steel Tandem grade Shimano Alfine Rapid fire Tektro ATB Tektro Cantilever Shimano Sealed Bearing Origin 8 Alloy Shimano Alfine 11spd Formula Alex Adventure 26" Stainless 14G Hand-built 3-yr warranty Serfas Seca Alloy flat bars FSA 1 1/8" ATB grips Alloy 27.2 WTB Speed V

Hi-Roller Sport \$4,199 or \$4,899 (Travel version)

Reynolds 725 Steel Lugged Rohloff twist grip Tektro Ergo Tektro Dual Pivot Shimano Sealed Bearing Origin 8 Alloy Rohloff speedhub 14spd Formula Weinmann 650/700c Stainless 14G Hand-built 3-yr warranty Kenda Kontender Kalloy Uno Drop FSA 1 1/8" sealed Black Cork Alloy 27.2 WTB Speed V

\$4,999 (Travel version) Reynolds 725 Steel Tandem grade Rohloff twist grip Tektro Ergo Tektro Cantilever Shimano Sealed Bearing Origin 8 Alloy Rohloff speedhub 14spd Formula Alex Adventure 26" Stainless 14G Hand-built 3-yr warranty Serfas Seca Kalloy Uno Drop FSA 1 1/8" sealed Black Cork Alloy 27.2


Hi-Roller Tour

\$4,299 or





suimeno



- Big-SqueezeTM Brakes \$150 (Touring version only)
- Da Vinci Cranks \$285
- Phil Wood Bottom Bracket \$150
- Carbon Handlebar \$250
- Carbon Seat Post \$50
- Schmidt Generator front hub \$250
- Shimano Dynamo front hub \$130
- Custom stem mounted shifter doohickey \$100
- Avid Disc Brakes (Rohloff bikes) \$500
- (Includes brakes, hub upgrades, and braze-on upgrades)
- Avid Disc Brakes (Alfine bikes) \$300

Frame Specific Upgrades:

• Custom Paint - \$100 ~ \$400

WTB Speed V

- OX Platinum Tubing \$300
- Custom Sizing \$100
- Travel Version \$699
- Carbon Fork \$250 (Sport Version)

Parts specifications subject to change depending on availability

For more information and color photos, visit us on the web!

www.rodcvcle.com

MAKESHIFT TANDEM



SHIMANO

Toucan ST Make-shif w/Alfine-8sp and fully independent pedalling for both riders



Toucan ST Make-shift

Base Prices Alfine 8sp - \$3,499/11sp - \$4,199 Rohloff 14sp - \$5,599 Custom Rodriguez Cro-mo Frame Fork Steel Tandem Shift levers Rapid Fire/Rohloff Twist Grip Brake Levers Tektro ATB Brakes Tektro Cantilever Bottom Bracket Shimano Sealed Cranks Alloy Tandem Wheels Hand-built 3-year warranty Rims Alex Adventurer 26" 36° Spokes Stainless 14G Rear Hub Alfine 8-sp/Alfine 11-sp/Rohloff 14-sp 32° Front hub Shimano 36° Tires Serfas Seca 26x1.25" Handlebar(s) Alloy Flat FSA 1 1/8" Head Set Captain Stem Alloy 1 1/8" threadless Stoker Stem Rodriguez Custom adjustable Bar tape/grips Black ATB Grips Seat posts Alloy 27.2 Seats WTB Speed V

Custom Classic Make-shift

Rohloff 14sp - \$6,499

Custom Rodriguez Cro-mo Steel Tandem Rohloff Twist Grip Tektro Big SqueezeTM Shimano Sealed Alloy Tandem Hand-built 3-year warranty Alex SUB 26" 36° DT Stainless 14G Rohloff Speedhub 14-sp 36° Shimano 36° Serfas Seca 26x1.25" Alloy Flat or Alloy Drop bars FSA 1 1/8" Sealed Alloy 1 1/8" threadless Rodriguez Custom adjustable Black ATB Grips/Black Cork Alloy 27.2 WTB Speed V

8-Ball Convertible Make-shift

Rohloff 14sp - \$9,499

Custom Rodriguez Cro-mo Steel Tandem Rohloff Twist Grip Tektro Big SqueezeTM Shimano Sealed Alloy Tandem Hand-built 3-year warranty Alex SUB 26" 36° DT Stainless 14G Rohloff Speedhub 14-sp 36° Shimano 36° Serfas Seca 26x1.25" Alloy Flat or Alloy Drop bars FSA 1 1/8" Sealed Alloy 1 1/8" threadless Rodriguez Custom adjustable Black ATB Grips/Black Cork Alloy 27.2 WTB Speed V

Make-shift Tandem Upgrades

Custom Sizing - FREE Custom Paint - \$100 ~ \$400 Custom Ovalized tubing - \$200 Custom stem mounted shifter doohickey for Rohloff - \$100 Versa 11 speed road style shifter for Alfine - \$225 Carbon Handle Bar - \$250 (each) Da Vinci Cranks - \$560 Phil Wood Front Hub - \$130

Shimano Dynamo Front Hub - \$130 Schmidt Generator Front Hub - \$250 Disc Drag Brake - \$225 Alfine / \$400 Rohloff ST and Classic Travel Package - \$1,699 ~ \$1,999 (included in 8-ball) Custom stem mounted shifter doohickey - \$100 (Rohloff bikes only) Versa 11 speed road style shifter (Alfine 11-sp only) - \$225 Independent pedaling - \$200 per rider 7.

MAKESHIFT

<u>What is a Rohloff?</u>

Rohloff is a German company that has designed and built the Roholoff Speedhub for several years now. The design is like a really high tech version of your old 3-speed hub. 14 gears are housed inside the rear hub. The reason for the design is to eliminate the use of derailleurs on your bike.

"Do I want Rohloff?"

Over the last several years, we've built a number of bikes using this hub, and the customers like them. Most of these customers have come in asking for a Rohloff equipped bike, and had already studied and made that decision before talking with us.

The reason that these people chose the Rohloff hub is for ease of shifting, lower maintenance, and perceived 'ease of use'. The reason I use the word perceived is because a Rohloff bicycle frame can be designed in such a way as to make changing the rear tire much more difficult.

The Rohloff hub presents some specific design challenges when building the frame to keep things 'user friendly'. A lot of Rohloff equipped bikes have a 'make shift' style engineering to address these challenges. The crew here at R+E Cycles have developed some techniques that distinguish our Rodriguez Rohloff bikes from the other brands, and make our bikes not only look better, but work much better as well.

R+E Cycles 'ease of use' engineering for Rohloff equipped bikes:

Chain adjustment - We use a Bushnell Eccentric bottom bracket (ebb) for chain adjustment on our Rohloff bicycles. This makes it much, much easier to remove and install the rear wheel, as well as adjust the chain tension when needed. Using the Bushnell ebb also ensures that the bike is equipped with the lightest and most accepted ebb available. This is the same mechanism we use to adjust the timing chain on our tandems, as well as a recommended product by Rohloff themselves. (Read more about the Bushnell ebb at <u>www.bushnelltandems.com</u>)

Dropouts and braze-ons - The Rohloff hub requires special rear dropouts (where the rear wheel bolts on) and cable braze-ons specifically designed for the hub. At R+E Cycles, we machine our own design of Rohloff dropouts and cable braze-ons that allow for much easier removal and reinstallation of the rear wheel. We even have people with other brands of Rohloff equipped bicycles bring their bike in to have our braze-ons installed. We've seen a lot of Rohloff equipped bicycles that don't take these concerns into their designs. If not properly thought out, a Rohloff rear hub can make removing the rear wheel a big chore, and may even require you to adjust your shifting every time after reinstalling the wheel. At R+E Cycles, we are always designing for comfort as well as reliability and ease of use. This adds to the short term cost of the bicycle, but the first time you have a flat tire, it pays for itself.

Pros and Cons of a Rohloff Speedhub

Pros:


- No fuss: The sealed gearbox ensures reliability and durability even under the toughest conditions. The even increments of 13.6% from gear to gear make it possible to always ride at the performance peak. There is no overlap in the gear range, so all 14 gears are usable. In a traditional 27 speed set-up, you've only got about 14 usable gears anyway.

<u>Cons:</u>

- Cost: Many people assume that the price will be lower than traditional set-up because there are fewer components to buy. Actually, the price of the hub added to the additional amount of customization required on the frame makes the total price higher than a derailleur set-up. Look at it like a Swiss watch.

- Versatility: Since the gear ratio is pre-set, you cannot change the range of gearing between high and low. You can change the front chain ring or rear cog but it will affect the whole range. In short, if you want a 'lower' low gear, then all your gears have to be lower and visa versa.

- Noise: Some of the gears can be a little bit 'rumbly' or 'noisy'. Not real bad, but if you are kind of 'obsessive' about such things, and you've already resigned yourself to the noise of a derailleur setup, you should try one out before investing in it.



UTILITY TOURING When you say "I want room for fenders and big wide tires, mounts for rear and front racks, a bomb-proof frame and fork, mounts for 3 water bottles and a custom frame made

in the U.S.A".... What I hear you saying is that you want a Rodriguez Adventure. This

is a comfortable, American made, steel, classic touring bike with modern day and old school conveniences. We offer a selection of different component set-ups, all with a triple crankset, and handbuilt wheels with a 3-year warranty. Starting at just \$1,999, the Rodriguez Adventure is the best value for an American-made touring bike in the industry today.

Our customers ride their touring bikes a lot, so all of the components are selected for their guality and ability to be repaired as

needed. The Adventure is available in our 18 sizes plus custom. We offer 4 standard paint schemes or choose custom paint if you like....we're building it just for you, so why

Made

Seattle

Lin U-S-A

not? We're even offering nine different decal designs so you can really make your bike fit your personality.

For those ready to tour the world, we're offering the Touring travel version (\$700 upgrade) that uses S&S couplings and fits in a 26" X 26" suitcase.

From

Frame

Brakes

Cranks

Chain

Hubs

Rims

Tires

Saddle

Fork



Adventure Basic \$1,999 or \$2,699 (travel version)

Reynolds 725 Tandem Grade Steel Shift Levers Shimano Ultegra Bar-end 8x Brake Levers Tektro Ergo Tektro Cantilever Bottom Bracket Shimano Sealed Sugino Triple 28/38/48 Cassette SRAM 11-32 8-sp Front Derailleur Shimano Sora Triple Rear Derailleur Shimano Deore SRAM 8-sp Sealed Bearing Alex Adventurer Spokes Stainless 14G Serfas Kevlar Belted Handle Bars Kalloy Uno Drop Bars Head Set FSA Alloy 27.2 Seatpost Tape/Grips Black Cork WTB Speed V

Adventure Plus \$2,599 or \$3,299 (travel version)

Reynolds 725 Aluminum Shimano Dura-Ace Bar-end 9x Tektro Ergo Trillium Big-Squeeze™ Shimano Sealed Sugino Triple 28/38/48 SRAM 11-32 9-sp Shimano Tiagra Triple Shimano Deore SRAM 9-sp Sealed Bearing Alex Adventurer Stainless 14G Serfas Kevlar Belted Kalloy Uno Drop Bars FSA Cartridge Sealed Alloy 27.2 Black Cork WTB Speed V

Adventure Ultegra \$3,399 or \$4,099 (travel version)

True Temper OX Platinum Aluminum Shimano Ultegra 10x Shimano Ultegra Carbon T<u>rillium Big-Squeeze™</u> Shimano Sealed Sugino Triple 28/38/48 11-32 10-sp Shimano Ultegra Triple Shimano Deore LX SRAM 10-sp Sealed Bearing Alex Adventurer Stainless 14G Serfas Kevlar Belted Kalloy Uno Drop Bars FSA Cartridge Sealed

Alloy 27.2

Black Cork

WTB Speed V

Common Upgrade Options

Frame Upgrade Options:

COMMUTING

Rodriguez

- Custom Paint \$100 ~ \$400
- Custom Sizing \$100
- Travel Version \$700
- OX Platinum tubing \$300 (included in Adventure Ultegra)

Component Upgrade Options:

- Carbon Handle bar \$250
- Tiagra STI Shifters \$100
- Carbon Seatpost \$50
- Full Fenders Installed \$65
- Brooks B-17 Saddle \$95
- Phil Wood Bottom Bracket \$150
 - Phil Wood Hubs \$500
 - Big Squeeze Brakes \$150 (Basic)

Parts specifications subject to change depending on availability

Avid Disc Brakes - \$300

For more information and color photos visit us on the web! www.rodcycle.com


PIONEERS AND PROFITS

Now that bicycles are hugely popular, I'm sure you've noticed that a lot of companies are getting into bicycle fitting of some kind or another. If you were to step back in time though, say....30 years or so, you'd find that only a few very specialized companies had the passion to spend the time and resources to develop bicycle fitting technologies. One of these pioneer companies was, and still is, R+E Cycles right here in Seattle. For 38 years we've been developing fitting technologies to make your cycling experience all it should be.

<u>NEXT-fit™</u>

You know us for our Rodriguez and Trillium bicycles, but our bicycle lines actually grew out of our fitting techniques. Without the poorly fitting bicycles being sold all over the world, we couldn't have performed over 50,000+ bicycle fits and collected the data to engineer our NEXT-fitTM Bicycle Fitting Software. Without the machines and experience of building bicycles, we couldn't have created our NEXT-fitTM adjustable fitting bike. Without the data, and the adjustable bike, we couldn't have engineered our 18 production sizes of Rodriguez bicycles to fit as well as they do.

We are a different kind of bicycle company. Sure we spend time making our bikes light, but probably 90% of our development goes to making our bicycles fit our customers more comfortably. We've found that no amount of weight trimming or aerodynamics can replace a comfortable ride when it comes to speed on your bike.



Over the past 38 years, this philosophy has evolved into our own complete fitting system, the NEXT-fit[™] system. The system includes software for accurate fitting suggestions for the professional, as well as a plethora of tools for accurate measurements. The crown jewel of the system is the only completely adjustable fitting bike made that can be adjusted by the fitter as the rider is riding.

Most of our customers are not professional racers, but ordinary people who want to enjoy a comfortable, high-end bicycle. It only makes sense to innovate with that in mind.

As a custom bicycle manufacturer (Rodriguez and Trillium), as well as a bicycle shop equipped with a computer programmer and a full machine shop, we have a unique approach to bicycle fitting.

We've dedicated huge resources over the years to improve our methods of adjusting bicycles for our customers. We have immediate feedback from thousands of clients, and we can make adjustments to our tooling or software on the fly. If you would like to read more about the NEXT-fitTM system, I've written oodles of info and it even has its own web site. I've got photos of a NEXT-fitTM session as well as sample forms that the software creates available for viewing on the site as well.

Visit NEXT-fit[™] online at <u>www.next-fit.com</u>



TEAM RODRIGUEZ

Matt on his custom-sized Rodriguez Adventure, tearing up the streets of Seattle. Read his story in our online customer scrapbook at www.rodcycle.com

ULTIMATE TOURING

lower quality bikes made overseas.

Originally this bicycle was designed and named the W2 Adventure after Adventure Cyclist columnist, Willie Weir, but its rugged construction and versatility quickly earned it the nickname Ultimate Touring Bike (or UTB). 26" mountain bike wheels and durable construction coupled

with the Rodriguez custom approach to bike building has made this Rodriguez a standard in the industry for the 'go everywhere' traveler and the best value on a bicycle in this class. The UTB is hand-made in Seattle but is priced similar to heavier,



The Rodriguez UTB Adventure is ready to conquer any terrain your heart desires. It is rugged, well-designed and with the Travel Option (\$699) can pack easily into a 26" X 26" suitcase for airline travel. If you want the ability to install fenders or mountain bike tires to ride over any terrain, the UTB is your bike. The Rodriguez UTB is perfect for the urban commuter



as well as the go-anywhere touring cyclist.

How is the UTB different than the Rodriguez Adventure?

The UTB uses 26" wheels instead of 700c, and the frame is built wider for mountain bike tires. That's the only difference. 26" wheels help in 2 ways:

Rugged or really wide tires:

Some people like the ability to install real mountain bike tires or really wide tires on their commuting/touring bike. 26" wheels make this possible.

Super Portability:

If you travel with your touring bike, the 26" wheels make packing the bike WAY easier.

- Available in <u>18 sizes</u> to fit men and women (custom for just a \$100 upgrade)
- Available in 4 color choices (custom paint upgrade also available)
- Nine different decal options



- Custom Paint \$100 ~ \$400
- Travel Version \$699
- Custom Sizing \$100
- OX Platinum tubing \$300 (included in UTB Ultegra)

Common Component Upgrades:

- Carbon Handlebar \$250
- Tiagra STI Shifters \$100
- Carbon Seatpost \$50
- Full Fenders Installed \$65
- Brook B-17 Saddle \$95
- Phil Wood BB \$150
- Phil Wood Hubs \$500
- Big Squeeze Brakes \$150 (Basic)
- Avid Disc Brakes \$300

Parts specifications subject to change depending on availability

Rugged

UTB Basic \$2,099 or \$2,799 (travel version)

Tube Set Fork Shift Levers Brake Levers Brakes Bottom Bracket Cranks Cassette Front Derailleur Rear Derailleur Chain Wheels Hubs Rims Spokes Tires Handle Bars Head Set Seat Post Bar Tape Saddle

Reynolds 725 Steel Tandem Grade Shimano Ultegra 8x Bar-end Tektro Aero Tektro Cantilever Shimano Sealed Sugino Triple 28/38/48 SRAM 11-32 8x Shimano Sora Shimano Deore SRAM 8x Hand-built w/ 3yr warranty Formula Alex Adventurer DT 14G Serfas Kevlar Belted Kally Uno Drop Bars FSA Alloy 27.2 Black Cork WTB Speed V

UTB Plus \$2,699 or \$3,399 (travel version)

Shimano Dura-Ace 9x Bar-end

Trillium Big-Squeeze™

Sugino Triple 28/38/48

Hand-built w/ 3yr warranty

Shimano Tiagra Triple

Reynolds 725

Aluminum

Tektro Aero

Shimano Sealed

SRAM 11-32 9x

Shimano Deore

Alex Adventurer

Serfas Kevlar Belted

Kally Uno Drop Bars

FSA Cartridge Sealed

WWW.RODCYCLE.COM

SRAM 9x

Formula

DT 14G

Alloy 27.2

Black Cork

WTB Speed V


in

J-S-A Seattle

> UTB Ultegra \$3,499 or \$4,199 (travel version)

Aluminum

Shimano Ultegra 10x STI Shimano Ultegra Carbon Trillium Big-Squeeze™ Shimano Sealed Sugino Triple 28/38/48 SRAM 11-32 10x Shimano Ultegra Triple Shimano Deore LX SRAM 10x Hand-built w/ 3yr warranty Formula Sealed Bearing Alex Adventurer DT 14G Serfas Kevlar Belted Kally Uno Drop Bars FSA Cartridge Sealed Alloy 27.2 Black Cork WTB Speed V







HIGH-TECH COMFORT!

Why do Rodriguez Bicycles fit better?

Most companies invest in expensive advertising or racing technologies. Fit is where we put our investment. We invest in happy customers who love their bikes and then rely on them to tell their friends about us.

Investing in bicycle fit meant huge changes in the way we produce bicycles. As you read some of the different articles in this catalog and on our web site, you can see how not just our bike sizes & methods of sizing have evolved, but how our entire method of manufacturing a bicycle had to change to provide the best service and most comfort for our customers.

We have invested in a manufacturing process to make custom made bicycles more affordable. We have designed our production methods around a 'one bicycle at a time' philosophy that produces more options for the modern cyclist than at any time in history. Throwing out the 'old ways' of manufacturing has freed us from the shackles of mass production. Smart design and a cyclist fit database that's unmatched in the industry have given us huge advantages over the competition.

To keep a long story short:

For 2012, we are offering 18 production sizes with designs to fit men and women. We can also produce a custom size frame for any model we make,

for any customer for just \$100 extra! Not only that, a complete custom sized bicycle will be produced in just 4 weeks or less from the date of order. That's the fastest guaranteed turn around time in the industry!

At Rodriguez, we believe that a custom fit bike should be affordable for anyone. There's no reason that someone should have to pay through the nose for a great fitting bike, or wait several months.

Most companies offer just 5 or 6

sizes, and don't even offer a custom size at all. If they do offer custom, the wait time is generally 2 months or longer.

The question is, with 18 sizes plus custom at just \$100 extra, why would anyone need to go anywhere else for a bike?

www.rodcycle.com







Rodriguez Bicycles has been a pioneer in the travel bike scene since 1995.

The Rodriguez travel option is available as an upgrade on just about any Rodriguez bicycle or tandem at time of purchase. We also offer this upgrade in the repair shop for a bicycle that you may already own.

The beauty of the S&S coupling system is that you can have a regular bike that performs just like a regular bike, but at the same time you can pack it into a $26'' \times 26'' \times 10''$ suitcase for flying on airlines. You don't have to have a regular bike, and a 'sub-par' folding bike for travel.

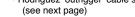
At Rodriguez you get the above and beyond level of service that our customers have come to expect from us. You'll get the same S&S couplings as other manufacturers offer, but that's really where the similarities end.

Every 2012 Rodriguez Travel bike comes standard with our instructional DVD showing you step by step how to disassemble and pack your bike, as well as un-pack and reassemble it. In addition, we offer a service to custom cut and label all of your protective padding for you. Also offered are one-on-one lessons with a master mechanic so you can be as efficient as a pro with your bike. These are things that folks don't usually think about until they need them, and other manufacturers don't offer them.

What's Included

The Rodriguez 'Travel Option' includes:

- S&S couplingsCable Splitters (see next page)
- Rodriguez 'outrigger' cable stops



- · 2 rolls of protective padding (uncut)
- Rodriguez instructional DVD
- Rodriguez instruction manual
- Rodriguez seat height keeper

Additional Upgrade Services:

- Protective padding custom cut and labeled for your bicycle \$100 (single bike) \$175 (tandem)
- One on one packing lesson with your bike and a master mechanic \$300

Travel Bike Accessories

Soft case	\$65	
Backpack case	\$255	
Hard case	\$400	
TSA security netting	\$35	





in half for easy packing.





For any steel road or touring blke that we make	\$699
For any steel ST design tandem (4-couplings)	\$1,699
For any steel classic tandem that we make (6-couplings)	\$1,999
For any titanium road or touring bike that we make	\$1,399
For any titanium tandem that we make (6-couplings)	\$3,999



Brian and Olga at Red Square (photo 1) Brian uses his Rodriguez travel bike to brave the harsh Russian winter.

Read their complete story, and many more in our online customer scrapbook at www.rodcycle.com





THE DEVIL'S IN THE DETAILS

Any bicycle builder with a business license and insurance can build a bicycle with S&S couplings, but not every builder has built thousands of them and worked directly with every customer to improve the bike to make packing/un-packing as easy as our Rodriguez bikes. S&S couplings are just half the story when it comes to travel bikes. I've already illustrated a few pages back how our 'Fit to Finish' manufacturing method helps us evolve our bicycle fitting and building techniques at a much faster pace than a standard bike company. But there are many benefits to the customer as well.

In a product-focused manufacturing facility, every bike is built one at a time, and improvements are viewed as fluid and continuous, just like the rain water that flows down the alley in back of our shop. Even small detail improvements that you don't see unless you look really hard are constantly being developed. We don't have to wait until we've sold through a large production run, and then poll our dealers or customers. We can make the improvement on the very next bike.

I could obsess here on dozens of similar components that make our bikes unique and ahead of their time, but the point is that at Rodriguez Bicycles, we don't wait if an improvement is needed, we just do it now....on the very next bike. We have the machines and experience to make it happen.

SPLIT!

Cable splitters are one of those things that most travel bike makers will include these days. For several years we were one of the only manufacturers including them.

Cable splitters are installed in the middle of the brake and shift cables and allow you to disconnect your brakes and derailleurs without having to use any tools. During re-assembly, you simply screw them back together with your fingers and there's no need to re-adjust your brakes or derailleurs. The only catch to cable splitters is the fact that they will rub on the paint of your

R Seat

bike when you pull the brakes or shift the gears. That brings us to our next Rodriguez exclusive

Product...Rodriguez Outrigger Cable Stops.





S&S padding in the 'roll' state that it comes in.

Dava Jube

When you pack your bike into the case, you'll want to put some padding on the frame to protect it. The padding that S&S makes comes in a roll state, and has to be cut to size for each particular bike. Included in the travel package is 2 uncut rolls. If you would like us to cut and label all of your padding, we can do that for an additional fee.

STOP THE SCRATCHIN'

It's not many bike shops that have their own machine shop and machinist.



The use of the cable splitter became common use on our travel bikes imme-

diately, so we designed and built our own cable stop (the Rodriguez Outrigger) that held the cable splitter away from the frame so that it wouldn't rub the paint off of the frame when you pulled the brakes. From bike number 2 on, the Rodriguez outrigger has been a standard on every travel bike we make.

How do I do This?

Imagine being handed (or shipped) a bicycle and a suitcase and being expected to figure out from scratch how to dis-assemble the bike, install all the protective padding, and fit all the pieces into the suitcase. Then, after flying for 12 hours, pick the pieces out of the box and re-assemble the whole thing and start riding. If this sounds easy to you, it's either because you haven't done it yet, or you've already done it hundreds of times.

The truth is that it's not easy at first, but when you're taught by an instructor who's done the procedure hundreds of times, the learning curve is quick.

We learned early on that customers can benefit greatly from our experience with travel bikes.

We have a staff of technicians that pack/un-pack hundreds of travel bikes each year. Included with your Rodriguez travel bike is our Rodriguez instructional DVD. If you would rather learn in a one-on-one session with a master mechanic, we offer that as well. See previous page for pricing.

RIGHT BACK WHERE IT WAS



With the Rodriguez seat height keeper mounted on your seat post, it's a breeze to get your seat right back in the exact place it needs to be. This is one of those little details you don't appreciate until you don't have it.

S&S padding that has been cut and labeled

www.rodcycle.com

RAINIER

• Hand-crafted in Seattle just for you

- Available in <u>18 sizes</u> to fit men and women (custom for just a \$100 upgrade)
- Available in 4 color choices (custom paint upgrade also available)

• Nine different decal options

Common Upgrade Options:

- Custom Paint \$100 ~ \$400
 Mathauser Brake Pads \$30
- Sun Front Generator Hub \$250
- Carbon Handlebar \$250
- Full Fenders Installed \$65
- Brook B-17 Saddle \$95
- Phil Wood Bottom Bracket \$150
- •Thomson seatpost \$110
- Custom Sizing \$100
- Travel Version \$699





FRAME ONLY FROM \$1,149



~	Rainier Limited	Rainier Sport	Rainier Classic	Rainier Veloce
	<u>\$1,499</u> or	<u>\$1,999</u> or	<u>\$2,899</u> or	<u>\$3,399</u> or
	\$2,199 (Travel version)	\$2,699 (Travel version)	\$3,599 (Travel version)	\$4,099 (Travel version)
Frame	Reynolds 725	Reynolds 725	True Temper OX Platinum	True Temper OX Platinum
Fork	Rodriguez Cro-moly steel	Rodrguez lugged Cro-moly	Rodriguez Carbon Fiber	Rodriguez Carbon Fiber
Shift/Brake Levers	Shimano 2200 STI	Shimano Tiagra 9x	Shimano Tiagra 9x	Campagnolo Veloce 10x
Brakes	Tektro Long Reach	Tektro Long Reach	Tektro Long Reach	Tektro Long Reach
Bottom Bracket	Shimano Sealed	FSA Sealed Bearing	FSA Sealed Bearing	Campagnolo Veloce
Cranks	Truvativ Triple	FSA Vero Triple	FSA Vero Triple	Campagnolo Comp Triple
Front Derailleur	Shimano 2200 Triple	Shimano Sora Triple	Shimano Tiagra Triple	Campagnolo triple
Rear Derailleur	Shimano 2200 Triple	Shimano Sora Triple	Shimano Tiagra Triple	Campagnolo Comp Triple
Hubs	Formula	Formula	Formula sealed bearing	Miche Sealed Bearing
Rims	Weinmann Thunderbird	Weinmann Thunderbird	Alex RL2002	Alex RL2002
Spokes	Stainless 14G	Stainless 14G	Stainless 14G	DT Swiss 14G
Wheels	Handbuilt w/ 3yr warranty	Handbuilt w/ 3yr warranty	Handbuilt w/ 3yr warranty	Handbuilt w/ 3yr warranty
Tires	Kenda Kontender	Kenda Kontender	Serfas with Kevlar Belt	Serfas with Kevlar Belt
Handlebar	Kalloy Uno Compact	Kalloy Uno Compact	Kalloy Uno Compact	Kalloy Uno Compact
Headset	FSA 1 1/8" threadless	FSA 1 1/8" threadless	FSA Sealed Bearing	FSA Sealed Bearing
Bar tape	Black Cork	Black Cork	Black Cork	Black Cork
Seatpost	Alloy 27.2	Alloy 27.2	Alloy 27.2	Carbon 27.2
Seat	WTB Speed V	WTB Speed V	WTB Speed V	Terry Cro-moly
MODEL SPECIFIC	Carbon Fork - \$250	Carbon Fork - \$250	Carbon Seatpost - \$45	DT 350 Hubs - \$275
UPGRADES	8x Bar End Shifters - \$100	OX Platinum Frameset - \$300	DT 350 Hubs - \$325	Ultralight Wheel Upgrade- \$70
	Cartridge Headset - \$60	DT 350 Hubs - \$325	S3 Frameset - \$600	S3 Frameset - \$600
		Cartridge Headset - \$60	Vredestein Tires - \$100	Vredestein Tires - \$100
	1	I	I	

Parts specifications subject to change depending on availability

SPORT RANDONNEUR

Meet the Rodriguez Rainier!

This is the bike that the rest of the bike industry forgot about! A road bike that has lots of clearance for fenders, wide tires, fittings for a rear rack, and

a triple crank set. "Why would anyone want fenders, wider tires, a rack, and a triple crank?" asks the bike designers for the other companies. Well, it just so happens that our customers want to ride their bikes no matter what mother nature throws at them, or what hills or mountains they encounter. They got tired of bikes that whimpered at the thought of a little rain and started cutting, and customizing fenders (all be it pretty crudely) to fit their race bikes. They didn't want the weight of a full touring bike, they wanted a race bike, but fenders, durable tires, more gearing options, and a rear rack are a must for the weekend tourist or daily commuter....at least in Seattle.

Rodriguez Bicycles to the rescue!

Inspired by a rainy RAMROD (Ride around Mt. Rainier in One Day) Scott designed the Rainier in 2007 as a new model. It quickly became our number one seller. Oh sure, we still make 'non-fender' race bikes, don't get me wrong. But with the rise of commuting and Randonneur cycling, the Rainier has really hit its stride here in the Northwest. No more sawing your fenders to pieces, trying to duct tape the jagged bits onto your bike and calling them "race fenders". Just get a Rodriguez Rainier, put on a real set of full fenders and laugh at your buddies while they eat the muddy spray off of their own front wheel. Just ask some of our customers what they think of their Rodriguez Rainiers! Find out why Rodriguez bicycles are the best value in the industry!

Quick facts:

Don't let the fenders fool you! The Rodriguez Rainier is just as light and fast as any road bike on the market today. Of course the Rainier is American made from True Temper or Reynolds butted tubing. This provides the classic light weight 'steel feel' the Rodriguez road bikes are famous for. We offer a selection of Campagnolo or Shimano equipment, all with a triple (or double) crank set, and handbuilt wheels with a 3-year warranty. It's a comfortable, versatile bike that is perfect for a full day's ride and our fit is guaranteed.

COMPLETE BIKE STARTING AT \$1,499



"I can say with confidence that I made the right choice in purchasing my Rodriguez. It fits me perfectly; rides like a dream; and looks sharp, too." Dan J.

Have a drink on us!



The Rodriguez bottle opener is an exclusive, touch of class that you'll only find on a Rodriguez. This stainless steel accessory comes standard on your Rodriguez Randonneur or Touring bike. It is brazed onto the seat stay, waiting until you have to use it.

For more information and color photos visit us on the web!

hwww.rodcycle.com





That's right! Our bikes are as light as steel! Confused? Allow me to explain:

Ever notice how other manufacturers compare their light weight frames to the ride and feel of a classic steel frame? That's because steel is more comfortable to ride on the road. The goal is to make a frame as light as possible that someone can still ride comfortably for long distances. Carbon fiber and aluminum have a well-deserved reputation for feeling 'dead' on the road. Back when steel frames weighed 5 pounds or more, people were willing to put up with a 'dead' feeling bike in order to have a frame weight of 3 to 3 1/2 pounds. I myself even gave in to the pressure and rode a 3.1 pound aluminum frame for about 2 years back in the early 90's. I called it my '50 miler' because after 50 miles my hands (and other stuff) had gone numb. Then I would have to get off and recover before continuing. Oh how I longed for the comfort of my old Reynolds 531 Peugot. I tried many tricks to make it more comfortable. I put in a carbon seat post, double wrapped the handlebars, but it became clear to me that my 'aging frame' needed a different kind of bicycle frame.



In the mean time, Reynolds and True Temper were pioneering some incredible new steels that enabled bike builders to build 3.5 pound frames out of steel. I had one made for myself in 1994 and what a treat! I could ride STP again and still feel refreshed enough to be the one who drove back from Portland (while everyone else slept and recovered in the back of the van). My hands didn't go numb. My riding speed

was faster because of comfort, and my time off the bike recovering was all but eliminated. I didn't even care that my new frame was 6 ounces heavier than my '50 miler'.

Ride Light

We're offering a bike that's as light or lighter than titanium, aluminum or even most carbon fiber bikes and costs less too. Our S3 bikes rides like steel because they are steel. We've built hundreds of these now, and the lightest to date is just under 14 pounds as a complete bike (2.2 pounds as a frame).



What's really cool is that in other brands you'll have to pay 3 times what we charge for a custom S3 frame to get a frame weight of under 2.6 pounds, and you'll most likely have to compromise comfort, liveliness and agility.

So, now there's no reason to spend \$5,000 on a frame that rides like a bridge truss or a noodle. When you ride a Rodriguez or Trillium S3, you'll feel that comfort and performance that you love, as well as a sticker price that's just......well.....smarter, I guess.



Bragging Rights:

Now when your buddy tells you they paid \$12,000 for a featherweight bike, you can smile and say "Really? I paid less than half of that and mine came with a whole bike shop!"



6-year-old Grace easily lifts a complete Trillium S3 bike over her head. (13.89 pounds)



Lee ascends to the top of the heap on and off road using her Rodriguez S3 creations! Read her incredible story and many others in our online customer scrapbook at







Just Your Size!

The pains of poor fit remain long after the sweetness of low price fades away.

Would you buy a pair of shoes that didn't fit because they were cheaper than the ones that did? People do this all the time in bicycles.

Just like a pair of shoes that's too small, a bicycle that doesn't fit comfortably is a bike that doesn't get ridden. A bicycle that doesn't get ridden is a sad bicycle :-(. Here at R+E Cycles, we're here to help prevent the creation of sad bicycles.

Rodriguez bicycles are offered in 18 production sizes, in addition to our custom offerings. That's more than any other production bicycle. As we developed our NEXT-fitTM software, we came to the realization that we could fit 90-95% of our customers in 18 production sizes. With our NEXT-fitTM Adjustable bicycle, you'll get to try the fit before you buy it as well. If a rider doesn't fit one of our 18 sizes, \$200 is all it takes for us to build a custom bike. You might be surprised to learn that even if your bike has to be made custom, it doesn't slow down delivery time.

Fit is guaranteed:

Fit is the most important component in a bicycle, period. We guarantee fit on our bicycles. When you purchase a Rodriguez or Trillium bicycle from us, we continue to work with you on fitting for as long as you need us to. With some companies, the bike is the product, and once you've received it, the relationship ends. At R+E Cycles, we see the delivery of your bike as the beginning of that relationship. We encourage you to give us feedback, and hope that you will work with us further to 'dial in' your fit. Fitting is a very personal thing, and once in a while we work with a

For more information about our fitting and sizing, visit us online at <u>www.rodcycle.com</u>

Team Rodriguez

Anna - After winning 1st place in an Olympic distance triathlon riding her new Rodriguez S3 road bike.

Read her full story as, well as many others in our online customer scrapbook at:

www.rodcycle.com

customer over the course of years to get things perfect.

Anecdotal Evidence:

Recently, I had my yearly meeting with one of our major parts suppliers. He told me a story that I thought was very telling.

During Jim's meeting with another custom bike maker (we'll call them Acme for this story) he asked the owner a question. 'What do you do if a customer who purchased one of your bikes from a dealer doesn't think it's comfortable and they don't want it anymore?'. "Nothing I suppose, that's really the dealer's issue, what should I do?" Said the owner of Acme. Jim then said "R+E Cycles guarantees fit, and will even build the customer a new bike if they need to in order to make them comfortable". "That's crazy!" Came the reply.

What 'Jim' said was true. Word of mouth is the main form of advertising that we rely on, and if our customers aren't happy, we work on it until we come up with a solution that works for them.

The owner of Acme is also correct, no matter who makes the bike, the dealer is the one that you have to trust is going to make it right for you.....it's just that in the case of R+E Cycles, the dealer and the manufacturer are the same place.



OUTLAW

The Trillium Outlaw from Rodriguez Bicycles -

Sorry professional racers, this bicycle has been banned by the UCI. It's considered an unfair advantage to race a bicycle this light!

Do you need a carbon fiber frame to get your bike weight down to 14 pounds? Most people think so. How about tubular tires (the kind that are glued onto the rim)? Sure they're really light, but they're really not practical for everyday riding. What about tearing the leather off of your seat, or riding with no water bottle cages? That would lighten up the bike, right? How about drilling extra holes in the components, or riding with down tube shifters instead of new integrated shifting? Maybe weighing the bicycle without pedals, but that makes it hard to ride. Believe it or not, these are just some of the things that people will do to make their bike light....really light....like too light to race professionally. 14.07 LBS

Scott started talking with me about making a really light Rodriguez Trillium bike to have on the shop floor for the 2008 season. A bike with all stock parts, and no crazy modifications (no extra holes drilled in the components, and the leather still on the seat). We've built several of these for customers now, and they are a truly amazing ride. When I over heard some guys in a coffee shop talking about their 17 and 16 pound carbon fiber bikes as if they were the lightest bikes ever built, I realized that we should have one of these on the shop floor for people to see. It's one thing for us to tell you that we can build a sub 15 pound bike (including pedals and bottle cages), and it's another thing to lift it for yourself, and see it weighed on a digital scale right before your eyes.

Things to look out for while shopping for light-weight bicycles

Paper Doesn't Refuse Ink

My Father-in-law always says "paper doesn't refuse ink". I've learned that he's right. Just be-

cause it's printed in a catalog, doesn't mean that a bike is as light as the printing says. I've seen bikes that weigh over 3 pounds more than their stated catalog weight. On occasion, I've pressed the issue with the sales rep. They usually said something like "I'm sure that was the weight before pedals" or "that was probably the weight for a smaller sized frame" or "you can't trust that scale". (I know my scale was right)

Nothin' Up Our Sleeve

This 14.07lbs bike pictured is one of our medium sizes (roughly equivalent to a 54cm frame), has 700c clincher wheels, Speedplay pedals just like the ones that many of us ride everyday, and a water bottle cage on it before weigh in. The shifters are modern integrated design, and all the components are stock with no modifications.

Trust but Verify

If you've got friends that are constantly telling you about their super light weight carbon fiber or titanium bike, come by the shop with them sometime, and we'll weigh it for them on our digital scale. That way, they can be sure that it's lighter than a steel bike (wink wink), and that their sacrifice of ride quality was worth it.

The Trillium Outlaw gives you all the bragging rights of having the lightest bike, as well as the most comfortable and best fitting bike in the pack. The Outlaw rides comfortably like a steel bike because it is a steel bike.

If you want to see the specifications for the Outlaw, visit the web site at www.rodcycle.com. Or, if you can get here, come by and lift this truly remarkable creation for yourself.











FRAME/FORK SET FROM \$2,499

Outlaw SRAM

14.53lbs (Size 5L)

\$8,499

Frame	Rodriguez Outlaw Steel
Fork	Enve Carbon 2.0
Shift Levers	SRAM Red 10x
Shift Housing	SRAM
Brakes	Zero Gravity
Brake Housing	Teflon Lined
Bottom Bracket	SRAM Red
Cranks	SRAM Red
Front Derailleur	SRAM Red
Rear Derailleur	SRAM Red
Cassette	SRAM Red 10x
Chain	SRAM Red 10x
Hubs	DT 180
Rims	Stan's Alpha 340
Spokes	DT Revolution
Tires	Vredestein Fortezza Tri-Comp
Handle Bars	FSA K-Force Carbon
Head Set	Chris King
Tape	Cinelli Cork
Seat Post	Thomson Masterpiece
Saddle	Selle Italia
Pedals	Speedplay X-1
Bottle Cage	Serfas Cirque SL

Guaranteed Light!

When someone spends a lot of money on a light weight bicycle, it's only fitting that bicycle should actually be light weight right? It should also be weighed with all the parts on the bike including pedals and a bottle cage right? I can tell you that most of the other manufacturer's bikes really weigh significantly more than claimed by the manufacturer in their catalogs and websites....especially the titanium and carbon fiber bikes. These inaccurate weights are usually repeated verbally without guestion by the dealers and by the customers who own the bikes. If you want to have some fun, carry a small scale in your pocket when shopping for a bike and test their weight claims.

If weight is important to you, don't trust anyone (including me) about how much your bike weighs until you've weighed it yourself on a digital scale. If weight is important, get a written guarantee about how much your bike will weigh, and let the manufacturer know that you expect to return the bike if the weight is heavier than that. Our weight conscious customers get such a guarantee on our ultra-light bikes as well as a guarantee that the components that we select will be appropriate for their size, riding style, and intended use.

Outlaw Super Record 14.07lbs (Size 5L pictured)

\$10,999

Frame

Brakes

Cranks

Cassette

Chain

Hubs

Rims

Tires

Tape

Spokes

Handle Bars

Head Set

Seat Post

Saddle

Pedals

Bottle Cage

Shift Levers

Shift Housing

Brake Housing

Rear Derailleur

Fork

Rodriguez Outlaw Steel Enve Carbon 2.0 Campagnolo Super Record 11 Nokon Aluminum Zero Gravity Nokon Aluminum Bottom Bracket Campagnolo Super Record 11 Campagnolo Super Record 11 Front Derailleur Campagnolo Super Record 11 Campagnolo Super Record 11 Super Record 11x Super Record 11x American Classic Mag American Classic Mag American Classic Mag Vredestein Fortezza Tri-Comp FSA K-Force Carbon Chris King Cinelli Cork Thomson Masterpiece Selle Italia Speedplay X-1 Serfas Cirgue SL

RODRIGUEZ COMPETITION

Hit the road with a vengeance!

The Rodriguez Competition series is your bike if you'd like to send your buddies 'off the back' for a bit. Your friends will marvel as you step off your comfortable steel frame after a long ride, and can still sit down for a beer without screaming in pain.

ACCELERATION By the thousands, high-performance riders are re-discovering the advantages to a hand-crafted, light-weight steel frame! A frame that rides smooth, tracks straight, and weighs less than most carbon, aluminum or titanium bikes is a huge benefit to anyone who takes riding seriously. On top of that, a steel frame is an investment that will last forever.

RESPONSIVE

When shopping for high-performance race bikes, many people ignore comfort as an important ingredient. Actually, without a comfortable ride, you will ride slower on your bike no matter how sweet the parts are or how light the frame is. We can build you a bicycle that is as light or lighter

than anything on the market, but you'll ride faster on the Rodriguez because comfort is built right in.

Common Upgrade Options:

- Custom Paint \$100 ~ \$400
- Custom Sizing \$100
- Carbon Handlebar \$250
- Rodriguez Carbon Fork \$250 (Cat. 3 and 4)
- OX Platinum tubing \$300 (Cat. 3 and 4)
- True Temper S3 tubing \$600 (Cat. 1 and 2)
- Travel Version \$699

Frame

Fork

Brakes

Cranks

Hubs

Rims

Tires

Handlebar

Headset

Bar tape

Seatpost

Seat

Spokes Wheels

FROM \$1,899

FRAME ONLY FROM \$1,099

Competition Category 4 \$1,899 or \$2,599 (Travel version)

Reynolds 725 Rodriguez lugged steel Shift/Brake Levers Shimano Tiagra Tektro Dual Pivot Bottom Bracket FSA Sealed FSA Vero Front Derailleur Shimano Tiagra Rear Derailleur Shimano Tiagra Formula Weinmann Thunderbird Stainless 14G Handbuilt w/ 3yr warranty Kenda Kontender Kalloy Uno Compact FSA 1 1/8" threadless Black Cork Alloy 27.2 WTB Speed V



Competition Category 3 \$2,499 or \$3,199 (Travel version)

Reynolds 725 Rodriguez lugged Steel SRAM Apex Tektro Dual Pivot SRAM Apex sealed SRAM Apex Compact SRAM Apex SRAM Apex Formula sealed bearing Weinmann Thunderbird Stainless 14G Handbuilt w/ 3yr warranty Serfas Seca Kalloy Uno Compact FSA 1 1/8" threadless Black Cork Alloy 27.2 WTB Speed V

Competition Category 2 \$3,599 or \$4,299 (Travel version) True Temper OX Platinum

Easton Carbon Fiber

SRAM Force sealed

SRAM Force compact

Easton EA50/Miche Race

Easton EA50/Miche Race

Easton EA50/Miche Race

Easton EA50/Miche Race

FSA 1 1/8" Sealed Bearing

Kalloy Uno Compact

Carbon Fiber 27.2

Terry Cro-moly

SRAM Force

SRAM Apex

SRAM Force

SRAM Force

Serfas Seca

Black Cork

Competition Category 1 \$4,899 or \$5,599 (Travel version)

True Temper OX Platinum Easton Carbon Fiber SRAM Red SRAM Force SRAM Red sealed SRAM Red compact SRAM Red SRAM Red Easton EA50/Miche Race Easton EA50/Miche Race Easton EA50/Miche Race Easton EA50/Miche Race Serfas Seca folding Kalloy Uno Compact FSA 1 1/8" Orbit X Black Cork Carbon Fiber 27.2 Terry Cro-moly

Parts specifications subject to change depending on availability

For more information and color photos visit us on the web! hwww.rodcycle.com

THE PERFECT BLEND

One day a while back, a man came in (we'll call him Jim) during a busy spot in the day on a Thursday afternoon. I had just walked up from the frame shop, and noticed that Smiley and Scott had their hands full, so I stepped in to help him. He said he was looking for a new 'go-fast' bike. I asked him what he was currently riding. He said "well, I've got a 25 year old Motobecane." I asked him if he'd been test riding other bikes, and if he'd ridden anything that he'd liked. He said "as a matter of fact, I've been test riding bikes for a year but I haven't ridden a bike that I liked better than my Motobecane." He was about to give up looking, but then a friend of his suggested that he look over our web site (thanks friend). He liked our focus on comfort as well as performance, and thought our Rodriguez Race bike would be worth a try. I fit him to a Rodriguez Race we had on the floor, and set him up for a test ride.

As he left the shop for his test ride, a woman (we'll call her Jane) happened in to air her tires. Coincidentally, she was also riding a 1970-80's vintage Motobecane. As I helped her air her tires, I told her about the man that had just left for a test ride whose current bike is just like hers. She said "this isn't my only bike, it's just the bike I ride all the time. I have an expensive bike I bought 2 years ago, but I don't like it." I asked her what kind of bike it was. She said that it was a carbon fiber race bike that she thought would make her fast, but instead only made her uncomfortable. I suggested that she schedule with me for some fit work, but she said "I think I'll just keep riding the Motobecane....it's comfortable." She went on her way. Well, 30

minutes or so later, Jim returned from his test ride. The verdict...all smiles. "Wrap it up!" He said, "this one's mine".

After a year long search, Jim decided that the bike to send the Motobecane out to pasture would be a stock Rodriguez Race bike from our shop.

The point to this story is two-fold:

First: Our commitment to blending comfort and performance has grown out of listening to you, and listening to our own common sense. When we build a 14 pound race bike for a customer, we want that bike to be not only light and fast, but the most comfortable bike they've ever ridden....a bike they WANT to ride every day. If I were going to race in the Daytona 500, I would want to drive a Nextel Cup car. Comfort and convenience wouldn't matter as I would be hopped up on adrenaline. But if I were going to buy a high performance sports car to drive down the coast, I don't want to have to crawl in the window. I'm going to want a radio, air conditioner, a heater, and doors that open. I might even want somewhere to pack a small duffle bag, and a seat for my wife.

The point is, even though I would be driving a high performance sports car, it wouldn't be the same car that Dale Earnhardt Jr. would drive in the Daytona 500. The same is true in a bicycle. Jane was sold

TEAM RODRIGUEZ April 2, 2005 Scott, Smiley & Dan

I was just a little nervous leaving for my inaugural ride on Saturday morning...

would I really notice much difference? Would I appreciate the new ride especially since MANY of my friends were waiting to hear how I could possibly justify

In a word..."awesome". The ride was wonderful and passed my expectations. On a more important note, however, I got to experience first hand why I send all my cycling friends to your shop. The customer service supplied by Scott and Smiley

In an era of larger stores winning, you guys continue to set the bar which seems to be unattainable by the other ordinary stores. Your knowledge of the industry winning combo.

It almost makes me sad to leave on our tandem trip on Tuesday because that means I will be away from the new ride for eight days! Thanks again for putting up with me over the last six weeks. I will continue to give your shop the high

- Jay

the "Lance Armstrong, 16 pound, gonna go win the Tour De France" model. But she's not Lance Armstrong, and she's not going to race in the Tour. She commutes, and she rides long weekend fun rides with her friends. She would be much more comfortable on a 16 pound bike designed for her style of riding. It should be set up by someone who listens to what she's going to do with the bike, and fits her to it accordingly.

Second: I want to thank Jim's friend and all of you who send your buddies our way. Word of mouth is really the only avenue that a business like ours can count on to develop new customers. Every day new customers come into the shop who were sent to us by a friend of theirs. I hope you know how much we appreciate that.

Thanks again -Dan

SHIFTLESS

Why run with the crowd?

Seems like everyone has the same mass-produced fixie frame, why not get something unique? We remember these as track bikes, but you see them riding all over town these days. One of the best ways to lighten up a bike is to remove all of the seemingly necessary components.....like shifters, brakes, cogs, freewheel, derailleurs and chain rings.

Sound crazy? It's really fun though, and we're selling a lot of them!



The Rodriguez Shiftless is hand-made right here in Seattle specifically for you by a Master Frame Builder. You can choose from four stock paint jobs or go custom (single color) for just \$100 extra. You get even more though! With a Rodriguez, you'll get to choose from 9 different decal options. All of this for just about the same price as you'd pay for a generic frame, mass-

produced overseas by the thousands! How could anyone ask for more? I think you'll find that a Rodriguez is the best value in the bicycle industry. We've even designed the bike for use with full fenders if needed. We thought it was time to offer something truly unique at an incredible price.



FRAME ONLY **\$799**





Frame Fork Brake levers Brakes Cranks Bottom Bracket Hubs Rims Spokes Wheels Tires Handlebar Head Set Bar tape Seat post Seat

Rodriguez Shiftless <u>\$1,399</u> or \$2,099 (Travel Version)

Reynolds 725 Rodriguez w/cast Crown Tektro Cross Tektro Dual Pivot Origin 8 Track Shimano Sealed Bearing Origin 8 Track Weinmann Thunderbird Stainless 14G Hand-built Kenda Kontender Kalloy Uno Compact FSA 1 1/8" threadless Black Cork Alloy 27.2 WTB Speed V

Shiftless Ulitmate \$3,149 or \$3,849 (Travel Version)

OX Platinum Carbon Fiber Cane Creek Carbon Campagnolo Veloce Sugino 75 Track Phil Wood Phil Wood Track Velocity Fusion DT Swiss 14/15 butted Hand-built Vredestein Fortezza Kalloy Uno Compact FSA 1 1/8" Cartridge Black Cork Alloy 27.2 WTB Speed V

Shiftless Frame Upgrades:

- A Bushnell eccentric chain adjust system \$50
- Schizo convertible upgrade \$75 (braze-ons for brakes and gears)
- Schizo with Bushnell Eccentric \$100
- Custom Sizing \$100
- Custom Paint \$100 ~ \$400
- Travel Version \$699
- S3 Tubeset \$699

Component Upgrades

- Carbon Handlebar \$250
- Brooks Saddle \$95
- Da Vinci Cranks \$285
- Phil Wood Bottom Bracket \$150
- Thomson Seatpost \$110
- Full Fenders Installed \$65

Parts specifications subject to change depending on availability For more information and color photos visit us on the web!

Jwww.rodcycle.com



So you've done a season or two of cyclocross racing, and you think you might like to get a bit more serious?

What if a company offered a cyclocross bike that rode smooth like a steel road bike, and fit you just as well as your every day steed? Surprise! Our company does.



Meet the 2012 Rodriguez Cyclocross bike!

If you want to go off-road for a while, this is the bike for you. The 2012 Rodriguez Cyclocross bike is the perfect choice for the cross racer who wants a light bike that actually fits well! This puppy is available in all of our 18 sizes, and gets fit to you just like one of our road bikes. No more after-thought 'junk bike' for Cyclocross season! Our Cyclocross bikes are available with our Rodriguez Travel option so you can take your ride with you!



FRAME ONLY FROM \$1,199

- Common Upgrages:
- Custom Paint \$100 ~ \$400
- Avid Disc Brakes \$350
 FSA Carbon Handlebars \$250
- Custom Sizing \$100
- Travel Version \$699

CYCLOCROSS





Tube Set Fork Shift Levers Brakes Bottom Bracket Cranks Front Derailleur Rear Derailleur Hubs Rims Spokes Tires Handle Bars Head Set Tape Seat Post Saddle

Cyclocross Basic <u>\$2,199</u> or \$2,899 (travel version)

Shimano Tiagra 9-sp

Shimano Tiagra triple

Shimano Tiagra triple

Tektro Cantilever

Shimano Sealed

Truvativ Triple

Weinmann 32°

Stainless 14G

Kenda Kwick

Black Cork

Alloy 27.2

WTB Speed V

Kally Uno Drop

Formula

FSA

Reynolds 725

Aluminum

Cyclocross Rival <u>\$3,799</u> or \$4,499 (travel version)

Reynolds 725 Carbon fiber SRAM Rival Trillium Big-Squeeze™ SRAM Rival SRAM Rival SRAM Rival SRAM Rival Sealed Bearing Alex DA28 **DT 14G** Maxxis Kally Uno Drop FSA Cartridge Sealed Black Cork Carbon 27.2 WTB Speed V

Cyclocross Force <u>\$4,399</u> or \$5,099 (travel version)

True Temper OX Platinum Carbon fiber SRAM Force Trillium Big-Squeeze™ SRAM Force SRAM Force SRAM Force SRAM Force Miche Race Miche Race Miche Race Maxxis Kally Uno Drop FSA Orbit X Black Cork Carbon 27.2 Terry Ti

Parts specifications subject to change depending on availability

24.

For more information and color photos visit us on the web!

I Want Those Big, Fast Wheels

A recent question came my way about 650c wheels being "slower" than "traditional" 700c wheels. This is not a new question. It has been a topic of conversation at least since the late 80's when many triathlon-specific bikes started using smaller wheels. However, let me give you my view on 650c wheels since I've been racing on this wheel size for 10 years.

When I started cycling 15 years ago I bought a 49cm road bike with 700c wheels (I'm 5'5"). The first thing I noticed was how "out of proportion" the wheels looked on the bike, especially after I purchased a shorter stem to reduce the reach to the handlebars. I also noticed that my front wheel would hit my foot if I turned it very far. There was a pretty sizeable pedal/wheel overlap that was caused by trying to fit "big wheels" on my "little" frame.

Using 650c wheels for smaller frames makes a lot of sense and results in a better fit for the rider. The top tube can be made shorter and the smaller wheels allow for a better head tube/fork rake design. As a result the bike can still be made to handle like a Porsche instead of a station wagon. How "fast" a bike is has everthing to do with fit and rider position.

But smaller wheels are SLOWER some say! This could not be further from the truth. Is a monster truck with its HUGE wheels faster than a Mustang with its "normal" size wheels? Why not? Because wheel size is not the primary factor in determining speed.

Without getting too technical, it is important to remember that the speed at which a wheel turns is based on the combination of gear ratio (front chainring to rear cog ratio), pedaling cadence, and the circumference of the rear wheel. In cycling terminology there is a concept called "gear inches". This term refers to the distance the rear wheel travels with one revolution of the crank. The more "gear inches" the harder the bike is to pedal. A 650c wheel will travel approximately 3 inches less than a 700c wheel when turned by the same gear ratio. However, it will be easier to pedal (fewer gear inches) so the rider will either pedal faster (increase the cadence) or switch to a slightly larger gear, either of which will equal out the effort. The end result is that the rider will typically "push" the same amount of "gear inches" regardless of which size wheel is on the bike.

Enough of all the techno jargon. Am I slower on my 650c wheels? Hardly. I've been racing for 12 years and last season had the fastest bike split at two local triathlons. I also had the 2nd fastest bike split at Danskin (fastest in the Elite wave - 3rd overall in the race). Both my race and training bikes have 650c wheels with

Team Rodriguez

Stacia (on her 650 wheels) screaming through her best cycling season ever after receiving her S3 Triathlon bike! Read her incredible story and many others in our on-line customer scrapbook at

www.rodcycle.com

50/34 compact crank set-ups and 11-23 rear cassettes. More importantly, both my bikes fit and allow excellent, fatigue-reducing positioning.

I went out to the garage the other day and hopped on that first road bike just to see what it felt like to ride 700c wheels after all these years on 650c. It felt like I was riding my big brother's bike! Very bulky and awkward compared to my nimble handling 650c machines.

Remember the best bike for YOU is the one that fits you! If speed is what you are seeking, FIT always wins out over frame material, weight, componentry, and yes, wheel size. I can't count the number of athletes I see in races and long events who are 'sitting up' on the top of their bars due to discomfort from a poor fit. Get a bike that fits, train right, and attend one of my classes to learn more bike skills so that you will be faster on your 650c bike!

- Stacia McInnes

As you read through this catalog and our website, you'll notice that this is the only article in it that I didn't write. I liked this article from Stacia because she says it so much better than I can. She wrote this article after we built her new racing bike, and someone asked her why she didn't get 700c wheels.

We build a lot of bikes every year, and most of the smaller bikes work out a lot better with a little smaller wheel (either 26" or 650). For some reason, a lot of shops out there feed people misinformation about wheel sizes, and smaller riders end up with bikes that don't fit or handle properly. This is unfortunate because 26" and 650 wheels exist, and the industry has done a decent job responding, but tall guys who work at bike shops tend to resist recommending smaller wheels even for riders who are....let's say.....shorter than average.

If you think 650 wheels are slow, I suggest you go for a ride with Stacia (the mother of 2 children by the way). I have 700c wheels, and she kicks my butt so bad it's embarrassing.



For more information and color photos visit us on the web!

Vilestone Over the last 3 1/2 decades our customers have come to us for proper-fitting hand-

made Rodriguez bicycles. This has become a specialty of ours. The last four years we have seen quite a few customers who wanted something more specific than a great fit or a custom paint job. These customers wanted us to build them the 'milestone bike' that they have sifts, retirement sifts, and some were just because they wanted the



gifts, retirement gifts, and some were just because they wanted the best. Since we have a complete frame building shop, a phenomenal paint shop, and probably the most experienced team in the country, it made sense that they would come to us.

Meet the Trillium...

The Trillium line is more than a custom size and paint job. This is the bike you've been dreaming of all of your life. Each Trillium is built for one individual rider to the precise specifications they desire. Paint, parts, materials, even decals... nothing is left to defaults. We've built Trillium Cyclocross bikes, travel bikes, single speed mountain bikes, as well as 14 pound road bikes and bikes that defy category. Since every Trillum lividua is different, we have no specifications to list here.

Visit <u>www.trilliumcycles.com</u> for high resolution photos of some of the Trilliums we've built...that is...if you dare.



For more information and color photos visit us on the web!

Market Ma

TOGETHER

Tandem riding, for the most part, is about having fun. Whether you're riding with your children, spouse, or just a good friend, a tandem equalizes the abilities of the riders and makes the ride more about the experience.

At R+E Cycles, we have 39 years of designing, building and riding tandems behind us. This has given us a broad range of experience which enables us to create the perfect tandem for you. I've always said that when you buy a bike, you're also buying a relationship with the shop and the manufacturer of your bike. This is especially true with tandems. When you take a personalized test ride with us, you'll see why RODRIGUEZ tandems have stood the test of time!



Custom Built Comfort in Every Rodriguez Tandem:

Comfort as well as durability are key factors for a good tandem. If the fit isn't comfortable, it doesn't matter what the components are. At Rodriguez, comfort is the key that drives the design. When shopping for tandems, keep in mind that it is very difficult to fit 2 or more people to 1 bike. Unless the frame is custom sized for the riders that will be using it, there will usually have to be some serious compromising. Other tandem companies offer a 'custom' sized option, but will charge from \$300 ~ \$500 extra for it. Make sure that you are adding this cost in when price shopping. At Rodriguez however, your tandem

option, but will charge from \$300 ~ \$500 extra for it. N will be custom sized for NO EXTRA CHARGE. We realize that fit is the most important factor for comfort and confidence, and we see no way to offer enough sizes to have a 'no compromise' fit for everyone. Last year we gave up and said 'CUSTOM SIZING IS FREE ON RODRIGUEZ TANDEMS'.

The 2012 Toucans come in our new economical stepthrough design. This makes it easy to ride with adults or children. It comes equipped with tandem quality components all around and of course our 'comfortable fit' guarantee.

	Toucan ST <u>\$2,999</u>
Frame/fork Head set Brake Levers Shift levers Cranks Brakes Stoker stem Front Derailleur Rear Derailleur Bar tape Tires Bottom brackets Wheels Rims Rear Hub Front hub Handle bars Seat Posts Spokes Cogs	Custom Rodriguez Cro-moly FSA Tektro Shimano Ultegra Bar-end Alloy tandem Tektro Cantilever Rodriguez adjustable Shimano Triple Shimano Deore Black Cork Serfas Kevlar Belted Shimano Sealed Handbuilt w/3- year warranty Weinmann ZAC19 26" White Industries 36° White Industries 36° Alloy Drop Alloy 27.2 DT stainless steel Hyperglide cassette 8x 11-32
Seats	WTB Speed V



Toucan ST Frame Upgrade Options:

- Custom Sizing- FREE
- Custom Paint \$100 ~ \$400
- Travel Version \$1,699
- Telescoping Seat Posts \$150 per rider (Super Adjustment Range for variety of riders)

Toucan Performance Upgrade Options:

- Big-Squeeze™ Brakes \$150
- Tiagra STI Shift/Brake levers \$250
- Ultegra STI Shifter/Drivetrain \$1,200
- Phil Wood Bottom Brackets \$300
- FSA Sealed Cartridge Bearing Headset \$45
- Phil Wood Hubs \$350
- Alex SUB Rims \$100
- Rear Drag Brake \$225
- Super Light Da Vinci Cranks \$695
- Carbon Handle bars \$250 per rider
- Tandem Dual Kickstand \$60
- Independent pedalling \$200 per rider
- Lighter wheels \$85



Super adjustable telescoping seat tube option.

Parts specifications subject to change depending on availability

For more information and color photos visit us on the web

www.rodcycle.com



How to shop for a tandem

They say "you can't judge a book by its cover", but I dare say you can judge your ultimate level of satisfaction with your new tandem by the first experience you have with it on the sales floor. At RODRIGUEZ we believe the components on tandems are important, but we don't believe they are the most important part of the tandem. Often people shop and compare by components because that is what is most familiar to them. Often sales people compare and sell by components because that is what they know best.

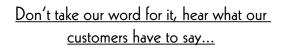
The fit is the most critical component on a tandem. If it does not fit well, it will be uncomfortable to ride and it won't matter what kind of derailleur or tubing you have. When you are shopping for a tandem be sure that the sales folks do more than have you stand over the bike or even worse, just ask you "how does this one feel?" Make sure that when you are ready to take a bike out for a test ride, it is set up as close to perfect as possible, and if not, at least know what modifications should be made for you.

Your tandem test ride will tell you a lot about how much a shop really cares. Sending two people out alone for their first time, is like handing a couple the keys to a semitruck because they know how to drive a car. Hopefully, someone from the shop will take you each out separately before they send you together. They might even go a step further and accompany you for the first half mile. This says that they care about you and they care about their tandems.

There is a steep learning curve when it comes to shifting gears on a tandem. Quite often a couple will not like the shifting, or they'll tell us it plain old did not work. This is often user error and is expected in the early stages of tandem riding. A good instructor can help get you past this stage very quickly as well as give you pointers for climbing, descending, starting, stopping, and communicating. If a shop gives this kind of care to a test ride they'll probably give the same kind of care to the assembly.

Beware of purchasing a tandem that seems like "too good of a deal to be true". Often shops purchase a tandem or two, but then realize they can't sell them. So they "blow them out" and it can be very tempting. What you may end up with is a poorly fit bike, that is poorly assembled, and a shop that does not have the tandem expertise to help you once you have signed the check.

Shop carefully for a tandem. The cheapest price is not always the best deal. It may take a few rides until you dial in the perfect fit. Be sure the shop you purchase your tandem from will work with you while you juggle seats and stems. Make sure there is a good warranty on the wheels. Compare your shopping experience along with comparing bikes. It might turn out to be the most important factor.





January 2011

Smiley, Scott and Everyone,

It's taken a while to get a shot of our new bike because we always just want to ride it. But this fall we took it down to Calistoga and did some wine country rides with some friends. We are still thrilled with the bike.

Thank you for such a great experience.

Scott M.

CLASSIC

Whether you're looking to travel, race, or just ride your tandem on weekend rides, a Rodriguez Custom Tandem is the perfect fit for you. At Rodriguez, every tandem is designed with custom geometry and is custom built for the riders at no extra charge. This means that we can build your Rodriguez custom frame for light duty weekend rides, or for heavy duty

loaded touring. You can choose between 26" wheels or 700c wheels. If you want extra braze-ons for water bottles, a custom kick stand mount, or anything else, just let us know. Every bike is built one at a time, so it's no problem. Parts may wear out, but the frame should be forever. Why not get it just the way you want it the first time?

Comfort For 2

At Rodriguez Biycles, we have almost four decades of designing, building and riding tandems behind us. Most people don't realize that we're about the oldest tandem manufacturers still building our tandems in the U.S. This gives us a broad range of experience and enables us to create the perfect tandem for you. I've always said that when you buy a bike, you're also buying a relationship with the shop as well as the people who built your bike. This is especially true with tandems. Tandems are the specialty of our Head Frame Builder Dennis Bushnell. He's probably the most experienced tandem builder alive

today, and has built bicycles and tandems for Olympic athletes and Tandem World Record holders.

<u>A great all around custom tandem for an incredible price!</u> With the Rodriguez Classic tandem you'll have your choice of four different paint schemes or for just \$100 extra you can go with any single custom color you want. We have nine different styles of Rodriguez decals to choose from in 2012. That's a lot of fun choices for the two of you. If you've got something special in mind for a paint design, just email or call us about it and we'll be happy to quote it out for you.



Just visit the 'customer scrapbook' section of our web site

www.rodcycle.com and you'll see why we have such a passion for our tandems and those who ride them.

	Rodriguez Classic <u>\$3,399</u>
Frame/Fork	Custom Rodriguez
Headset	FSA
Brake Levers	Tektro
Shift Levers	Shimano Dura-Ace Bar-end
Cranks	Sugino Tandem
Brakes	Tektro Cantilever
Stoker Stem	Rodriguez adjustable
Front Derailleur	Shimano Triple
Rear Derailleur	Shimano Deore
Bar Tape	Black Cork
Tires	Serfas Kevlar Belted
Bottom Brackets	Shimano Sealed
Spokes	DT stainless steel
<u>26" wheels</u>	<u>Handbuilt with 3 yr warranty</u>
Rims	Alex SUB 36 hole
Rear hub	White Industries 36 hole
Front hub	White Industries 36 hole
<u>700c Wheels</u>	<u>Handbuilt w/3- year warranty</u>
Rims	Velocity
Rear Hub	White Industries 48 hole
Front hub	White Industries 48 hole
Handle bars	Kalloy Uno Drop
Seat Posts	Alloy 27.2
Cogs	Hyperglide cassette 9x 11-32
Seats	WTB Speed V

Frame Upgrades:

- Custom Sizing- FREE
- Custom Paint \$100 ~ \$400
- Travel Version \$1,999
- Ovalized Tube Set \$200 (for an even more responsive ride)

<u>Component Upgrades:</u>

- Trillium Big-Squeeze™ Brakes \$150
- Phil Wood Bottom Brackets \$300
- FSA Sealed Cartridge Bearing Headset \$45
- Rear Drag Brake \$225
- Super Light Da Vinci Cranks \$695
- Carbon Handle bars \$250 per rider
- STI Shifter Upgrade \$200

Wheel Upgrades:

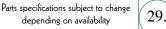
- Phil Wood Hubs- \$350
- Light spokes/nipples \$90

Accessory Options:

- Full Fenders Installed \$65
- Tandem Dual Kickstand \$60
- Thudbuster ST Stoker Seat Post \$200

Feel free to talk with us about any upgrade you like. We're open to anything.

for more information and color photos visit us on the web



See Travel page for more information on what the Rodriguez Travel Option includes.

PIECES AND PARTS

Real Innovations

How many bike shops make their own parts? Not very many right? Well, at R+E Cycles, if our customers want it but it's not available, chances are we're going to start making it. Here are some of the products that we are currently producing right here in Seattle. Stop by and meet the folks who design and create these parts if you'd like.

For more information on these products and many more that we make right here in Seattle, visit the 'Other Stuff We Make' section of our web site at <u>www.rodcycle.com</u>

The Bushnell Eccentric:

Dennis Bushnell, our head frame builder, is the designer of the Bushnell Eccentric bottom bracket chain adjuster. These handy little devices are now produced by the hundreds right here at R+E Cycles, and shipped all over the world. They have become a standard

in the tandem and single-speed mountain bike

industry, as well as the preferred device for adjusting chains on **Rohloff** equipped bicycles. We make them in 2 models that sell on our website, phone or at the store for \$99 and \$159.

The Secret Stoker Stem:

I don't know why, but most tandem manufacturers supply stoker stems built around the Rube Goldberg principal. Why make something difficult when something simple will work much better, and provide many more options for fit?

The Rodriguez Stoker stem for tandems is an item that we've been making for over a decade, and for some reason other companies haven't copied us yet. No problem, we make dozens of these special order every year for non-Rodriguez tandems, and we're happy to keep doing it for as long as it takes to get every stoker comfortable on their bike. We make them custom to order. They are available

on our website, phone or at the store for \$199.

The Kidback Child Tandem adapter:



Way back in the late 1970's we used to make something we called the Rodriguez Kidback. It consisted of a kit that allowed you to put a set of cranks up on the seat tube of a tandem to allow for a small child to ride in the stoker position.

We're pleased to announce that the Rodriguez Kidback is back in action at R+E Cycles, and it's better than ever! Like I said, if we need something, we can always make it. If you have, or know someone

who has a tandem and would like to ride with kids

on the back, just send them our way and we'll get them set up. Rodriguez Kidback adapters are available on the website, over the phone or here at the store for \$295 or \$395 installed.



Do you ride an Un-Cool Bike?

What do you do if the industry wants to ignore a large part of your customer base? I'm talking about tandem riders, loaded touring bike customers, and heavy commuters. The industry says, "Hey, these kind of bikes are boring, they can just ride what ever we build for the mountain bikes".

V-Brakes and heavy, noisy disc brakes have been pushed on us for too long, I say! That's why we've developed and now manufacture a brake specifically designed for these folks. To most companies, these bikes are boring and unexciting, but to us here <u>at R+E</u> <u>Cycles</u>, we love a challenge and every bike is cool to us!



If you're a commuter, tandem rider, or a long-haul touring rider, you should check out the only brake on the market specifically designed for you...the Trillium Big-SqueezeTM from R+E Cycles. The Big-SqueezeTM Cantilever brake is available on our website, phone or at the store for \$125 (per wheel).

AL 26 Derailleur Hanger:

Twenty years ago, a company called American manufacturing made some of the coolest mountain bikes around. They also made our Rodriguez AL26 tandems. The problem is that when they went out of business, the little tab that held the rear derailleur to the frame was no longer made.



We wanted to make sure that our customers could continue to ride those old bikes, so we now make the hangers ourselves. It's just as well because the old design didn't work for modern index shifting anyway. It's a 2-fer as you get a new hanger, but also a better one.

You'd think that all companies would want to keep making parts for their old bikes, but you'd be surprised.

The AL26 Derailleur Hanger is available on our website, phone or at the store for just \$35.

U.F.O. Fender/Rack adapters:

Got an old school frame with no eyelets for fenders or racks? Now you can install fenders or racks on that classic steed without messing up that clean look! A pair of Rodriguez U.F.O. (Universal Fender Objects) will slide into that opening without getting in the way of your chain and have you fenderizing in no time. U.F.O. adapters are available by phone or at the store for just \$19.99 a pair.





TWO LIGHT!

You don't have to ride carbon fiber to get a light tandem. There's no need to sacrifice ride quality (not to mention \$\$\$\$) if you want the lightest, trickiest tandem built.

Here's the tandem that turned all the heads over the last few years. It's a steel tandem that actually weighs 26.8 pounds with pedals and bottle cages installed. The wheels are hand built specifically for tandem use, and they are much more durable than light-weight road bike wheels. The bottom brackets, hubs, seat posts, etc. are all components that will hold up to tandem riding. Believe it or not, many manufacturers put carbon fiber captain seat posts into tandems! Well, they break. Road bike wheels fall apart quickly under tandem stresses. The first rule of building a tandem is: Use parts that will hold up to tandem riding.

26.8 LBS

Another problem is a matter of....well....honesty. My philosophy is that if a customer is paying for light weight, they should not accept a bike that weighs more than a manufacturer claims. I've actually weighed some other companies' light weight tandems and found that some actually weighed up to 30% more than their claimed weights.

Trust but Verify:

From what I've experienced, I don't even trust manufacturers printed weights, and neither should you. If weight is important to you, get a money back, written guarantee of the finished weight before you order! We do this for customers who are paying extra for ultra-lightweight bicycles. If you just trust what someone puts in a catalog, you're in for disappointment when I weigh your bike on my digital scale.

Our Trillium ultra-light tandems are THE lightest tandems you'll find at a price that you can afford. Come in today, and feel for yourself the tandem that beats them all!

We're offering this bike in 2 versions. One that we weighed at a digitally verified 30.8 pounds without pedals and bottle cases, the other can weigh 26.8 with pedals and cages (you can come into the shop and lift this one for yourself).

**We have made tandems with these parts that were this light, but please note frame size, paint choice, and parts substitions can all add weight to your tandem.



FRAME ONLY FROM \$3,199





Frame

Head set

Cranks

Brakes

Stoker stem

Bar tape

Wheels

Spokes

Rear Hub

Front hub

Handlebars

Seat Posts

Cogs

Seats

Pedals

Bottle Cages

Rims

Tires

Front Derailleur

Rear Derailleur

Bottom brackets

Fork

Trillium Tandem \$7,999 (As light as 30.8 pounds)

Trillium Ultra Lightweight Trillium Custom Steel FSA Orbit X Brake/Shift levers Shimano Ultegra Carbon Davinci Tandem Shimano Ultegra Rodriguez Custom Shimano Ultegra Shimano Ultegra Cinelli Cork Light-weight folding Phil Wood Titanium Handbuilt w/3- year warranty DT stainless steel Alex DA28 36° 4x White Industries Daisy White Industries Daisy FSA Carbon K-force Thomson Elite Hyperglide cassette 10x Terry Titanium Not included Not included

Trillium Ultra-Light Tandem \$11,999 (As light as 27 pounds)

Trillium Ultra Lightweight Trillium Custom Steel FSA Orbit X Campagnolo Record Carbon 10x Davinci Tandem Campagnolo Record Rodriguez Custom Campagnolo Triple Campagnolo Record Cinelli cork Light-weight folding Phil Wood Ti-mag Handbuilt w/3- year warranty DT stainless steel Velocity Fusion 36° 4x White Industries Daisy ti White Industries Daisy FSA Carbon K-force Thomson Elite/Masterpiece Hyperglide cassette 9-x Terry Titanium Speedplay X1 Serfas Carbon x2

For more information and color photos visit us on the web! www.trilliumcycles.com

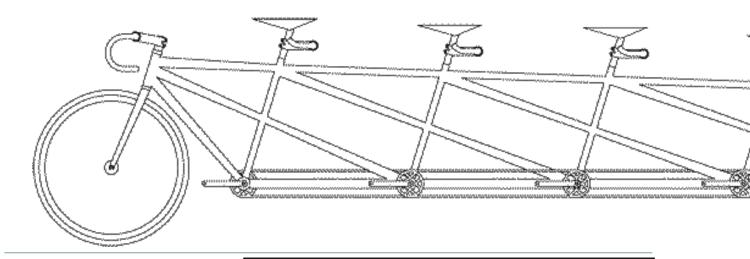
Parts specifications subject to change depending on availability



R+E Cycles is one of the few manufacturers that can build bicycles for 3, 4, 5...you name it! We haven't ever put them in the catalog, and I don't know why.

Over the last several years we've built dozens of long bikes (bikes longer than tandems). Some of which, like the one I'm riding below, will convert to a tandem with the use of S&S Couplings. The quint in the line art drawing below is shown on the next page on the frame table in progress. Dennis built this frame about 3 years ago. The final bike wound up from wheel to wheel almost 15 feet long! Every long bike creation is built custom, and is quoted out individually. Our price is generally quite a bit less than the other manufacturers. We also don't mind building these monsters at any time. Some manufacturers will only build them in the off season.

If your family has grown to the point where you think you might like to try a triple, quad, or quint, don't buy before getting a quote from us. You might be pleasantly surprised.



TEAM RODRIGUEZ

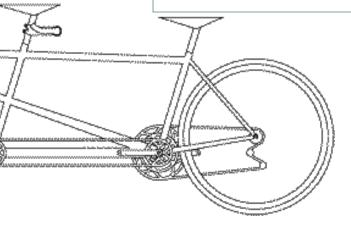
The Towle's (us) ride our quad in Southern Idaho on the way to the 4th of July parade. See more in our customer scrapbook at www.rodcycle.com



TEAM RODRIGUEZ



Kevin, Dominik and Susan with theirRodriguez travel triple/tandem on tour in France. Read about their travels in our online customer scrapbook at <u>www.rodcycle.com</u>







TEAM RODRIGUEZ

The Shuharts on their Rodriguez travel triple (Christmas card photo) See more in our customer scrapbook at <u>www.rodcycle.com</u>



If you want a micro-travel bike that rides as well as your full-sized touring bike, there's really only one way to get it. The Rodriguez 6-pack used 6

Made

-in U.S.A

S&S couplings to make this bike fit into a standard suitcase or dufflebag in minutes. Because we build the bike with a front triangle as well as a rear triangle, the bike rides like a full sized touring bike. The customer quoted to the right has several

micro-folding bikes from various manufacturers, as well as a couple of full-sized touring bikes. Until he rode his new 6-pack, he'd never ridden a micro-folder that he thought rode as well as his full-sized bikes. He travels several times per year, and rides thousands of miles on his bikes. He loves his new Rodriguez 6-pack.

The Rodriguez 6-pack is built custom to order for each rider. We can design the fit around THE 6 → PACK your favorite touring bike, or start from scratch with our NEXT-fit[™] system to ensure comfort. All of the component packages (listed below) include our famous handbuilt wheels with a 3-year warranty.

"Wow! This rides as well as my full size touring bike!" - Steve, after riding his Rodriguez 6-pack for the first time.

You can buy the 6-pack as a frame/fork only and convert your existing micro-folder to a great riding touring/travel bike, or purchase a full bike package. The 6-pack frame/fork is available in steel for just \$3,299, or in titanium for \$7,499.

FULL BIKE From \$4,199

SPECS

FRAME/FORK

6-pack Basic Drop Bar \$4,199 or

From \$3,299

6-pack Rohloff \$6,799 or

6-pack steel

Frame Fork Shift/Brake levers Brakes Cranks Bottom Bracket Front Derailleur Rear Derailleur Hubs Rims Spokes Wheels Tires Handlebar Head Set Bar tape Seat post Seat

6-pack steel Custom Ultegra Bar-end/Tektro Trillium Big-Squeeze™ Origin 8 Alloy Sealed Bearing Shimano Triple Shimano Deore Formula Sun 90" Stainless Hand-built Kenda Kwest Kalloy Uno Compact Cartridge Sealed Black Cork Alloy 27.2 WTB Speed V

Custom Rohloff/Tektro Trillium Big-Squeeze™ Origin 8 Alloy Sealed Bearing None None Rohloff/Formula Sun 20" Stainless Hand-built Panaracer Minits folding Kalloy Uno Compact Cartridge Sealed Black Cork Alloy 27.2 WTB Speed V

driquez

For more information and color photos, visit us on the web!

Parts specifications subject to change depending on availability

WW.RODCYCLE.COM





Full Bike Specs 8-Ball Classic Øndedt ≥ 8-Ball 8-Ball Price \$6,999 Tandem Cro-mo Steel Alloy Sealed Cartridge Tandem Cro-mo Steel Head set Alloy Tandem Alloy Sealed Cartridge Tandem Cro-mo Steel Alloy Sealed Cartridge Brake/Shift levers Tektro/Shimano Dura-Ace Bar-end Alloy Tandem Tandem Cro-mo Steel Alloy Tandem Brakes Trillium Big Squeeze™ Trillium Big Squeeze™ Trillium Big Squeeze™ CONVEERTIBLE Brakes Shimano Tagra None Rear Derailleur Shimano Dara-Kets Shimano Dara Bat tape Black Cork Black Cork Black Cork Stefas Kevlar Belted Serfas Kevlar Belted Serfas Kevlar Belted Serfas Kevlar Belted Shimano ZAC19/Chukker Rear Hub DT Tandem 36° Shimano Tandem 48° Rims Kalloy Uno Drop Kalloy Uno Drop or Flat bar Alloy 27.2 Alloy 27.2 Or stainless steel DT stainless steel DT stainless steel Silo \$100 ~ \$400 Seat S WTB Speed V WTB Speed V Silo 0 ~ \$100 ~ \$100 ~ \$100 ~ \$100 ~ \$100 ~ \$100 ~ \$100 ~ \$100 ~ \$100 ~ \$100 ~ \$100 ~ \$100 ~ \$100 ~ \$1					
Fork Tandem Cro-mo Steel Tandem Cro-mo Steel Alloy Sealed Catridge Head set Alloy Sealed Catridge Alloy Sealed Catridge Tektro ATB/Rohloff twist grip Brakes Taillium Big Squeeze TM Teltilum Big Squeeze TM Teltilum Big Squeeze TM Stoker stem Rodriguez adjustable Rodriguez adjustable None Rear Derailleur Shimano Deore Rohloff 14-speed internal Black Cork Black Cork Bat tape Black Cork Black Cork Black Cork Black Cork Bottom brackets Shimano Sealed Shimano Sealed Shimano Sealed 26" wheels Hand-built w/3- year warranty Weinmann ZAC19 Weinmann ZAC19/Chukker Rims Hand-built w/3- year warranty Shimano Tandem 48° Shimano Tandem 48° Tooc Wheels Hand-built w/3- year warranty Shimano Tandem 48° \$45 Rear Hub Shimano Tandem 48° Shimano Tandem 48° \$300 Handbuilt w/3- year warranty Stainano Tandem 48° \$300 Handbuilt w/3- year warranty Stainano Tandem 48° \$300 Handbuilt w/3- year warranty <td>Full Bike Specs</td> <td>8-Ball Classic</td> <td>Rohloff > 8-Ball</td> <td></td> <td></td>	Full Bike Specs	8-Ball Classic	Rohloff > 8-Ball		
Fork Tandem Cro-mo Steel Tandem Cro-mo Steel Alloy Sealed Catridge Head set Alloy Sealed Catridge Alloy Sealed Catridge Tektro ATB/Rohloff twist grip Brakes Taillium Big Squeeze TM Teltilum Big Squeeze TM Teltilum Big Squeeze TM Stoker stem Rodriguez adjustable Rodriguez adjustable None Front Derailleur Shimano Tiagra None Bar tape Black Cork Black Cork Black Cork Bar tape Black Cork Stimano Sealed Shimano Sealed 26" wheels Hand-built w/3- year warranty Weinmann ZAC19 Weinmann ZAC19/Chukker Rims Hand-built w/3- year warranty Weinmann ZAC19/Chukker Shimano Sao ^o 700c Wheels Hand-built w/3- year warranty Rims Hand-built w/3- year warranty Velocity Deep V Shimano Tandem 48° Shimano Tandem 48° Front hub Shimano Tandem 48° Shimano Tandem 48° Stop Spokes Past Hyperglide 9-sp cassette DT stainless steel DT stainless steel Rohloff	Price	\$6,999	\$9,499		
Brake/Shift levers Tektro/Shimano Dura-Ace Bar-end Tektro ATB/Rohloff twist grip Alloy Tandem Alloy Tandem Alloy Tandem Brakes Trillium Big Squeeze TM Alloy Tandem Brakes Trillium Big Squeeze TM Rodriguez adjustable Front Derailleur Shimano Tiagra None Bar tape Black Cork Black Cork Stoker stem Serfas Kevlar Belted Serfas Kevlar Belted Bar tape Black Cork Black Cork Strimano Sealed Shimano Sealed Shimano Sealed 26" wheels Hand-built w/3- year warranty Weinmann ZAC19/Chukker Rear Hub DT Tandem 36° Shimano 36° 700c Wheels Hand-built w/3- year warranty Rims Kalloy Uno Drop Rear Hub Shimano Tandem 48° Front hub Shimano Tandem 48°		Tandem Cro-mo Steel	Tandem Cro-mo Steel		
Cranks BrakesAlloy Tandem Trillium Big SqueezeTM Rodriguez adjustableAlloy Tandem Trillium Big SqueezeTM Rodriguez adjustableAlloy Tandem Trillium Big SqueezeTM Rodriguez adjustableStoker stem Front Derailleur Bar tape BratepeShimano Tiagra Shimano Deore Black CorkNone Rohloff 14-speed internal Black CorkNone Rohloff 14-speed internal Black CorkBar tape Bottom bracketsBlack Cork Serfas Kevlar Belted Shimano SealedBlack Cork Serfas Kevlar Belted Shimano SealedBlack Cork Serfas Kevlar Belted Shimano SealedFROM Sealed26" wheels Rear Hub Rear Hub Rear Hub Rear HubHand-built w/3- year warranty Velocity Deep V Shimano Tandem 48° Front hubHand-built w/3- year warranty Velocity Deep V Shimano Tandem 48° Alloy 27.2 Spokes Alloy 27.2Handle bars Spokes CogsKalloy Uno Drop T stainless steel Hyperglide 9-sp cassetteKalloy Uno Drop or Flat bar Alloy 27.2Spokes CogsT stainless steel Hyperglide 9-sp cassetteDT stainless steel RohloffDT stainless steel Rohloff	Head set	Alloy Sealed Cartridge	Alloy Sealed Cartridge		
Cranks BrakesAlloy Tandem Trillium Big SqueezeTMAlloy Tandem Trillium Big SqueezeTMBrakes Broth Derailleur Rear Derailleur Bar tape Bick Cork Stefas Kevlar Belted Shimano SealedAlloy Tandem Trillium Big SqueezeTM Rodriguez adjustable Rodriguez adjustable Rohloff 14-speed internal Black Cork Serfas Kevlar Belted Shimano SealedNone Rohloff 14-speed internal Black Cork Serfas Kevlar Belted Shimano SealedCONVERTIBLE CONVERTIBLE FROM26" wheels Rear Hub Front hubHand-built w/3- year warranty Weinmann ZAC19 DT Tandem 36°Hand-built w/3- year warranty Weinmann ZAC19 Shimano 36°Hand-built w/3- year warranty Weinmann ZAC19/Chukker Rohloff Shimano 36°Component Upgrades Sfa Sealed Cartridge Headset \$45700c Wheels Rear Hub Shimano Tandem 48° Front hubHand-built w/3- year warranty Velocity Deep V Shimano Tandem 48° Alloy 27.2 To Shimano Tandem 48° Trillium Big Squeeze To tainless steel Hyperglide 9-sp cassetteKalloy Uno Drop or Flat bar Alloy 27.2Solo Bottom Brackets S 300 White Industries Daisy Hubs S \$125DT stainless steel Hyperglide 9-sp cassetteDT stainless steel RohloffDT stainless steel RohloffStoo P \$400	Brake/Shift levers	Tektro/Shimano Dura-Ace Bar-end	Tektro ATB/Rohloff twist grip		
Stoker stem Front Derailleur Rear Derailleur Bar tape Tires Bottom bracketsRodriguez adjustable None Rohloff 14-speed internal Black Cork Serfas Kevlar Belted Shimano SealedRodriguez adjustable None Rohloff 14-speed internal Black Cork Serfas Kevlar Belted Shimano SealedRodriguez adjustable None Rohloff 14-speed internal Black Cork Serfas Kevlar Belted Shimano SealedCONVERTIBLE FROM Serfas Kevlar Belted Shimano Sealed26" wheels Rims Rear Hub Front hubHand-built w/3- year warranty Weinmann ZAC19 DT Tandem 36°Hand-built w/3- year warranty Weinmann ZAC19/Chukker Rohloff Shimano 36°Component Upgrades SA Sealed Cartridge Headset Serfas Kevlar Belted Shimano Tandem 48° Shimano Ta	Cranks	Alloy Tandem			
Front Detailleur Rear Derailleur Bar tape Tires Bottom bracketsShimano Tiagra Shimano Deore Black Cork Serfas Kevlar Belted Shimano SealedNone Rohloff 14-speed internal Black Cork Serfas Kevlar Belted Shimano SealedNone Rohloff 14-speed internal Black Cork Serfas Kevlar Belted Shimano SealedNone Rohloff 14-speed internal Black Cork Serfas Kevlar Belted Shimano SealedCONVERTIBLE FROM26" wheels Rear Hub Front hubHand-built w/3- year warranty Weinmann ZAC19 DT Tandem 36°Hand-built w/3- year warranty Weinmann ZAC19/Chukker Rohloff Shimano 36°Hand-built w/3- year warranty Weinmann ZAC19/Chukker Rohloff Shimano 36°Component Upgrades700c Wheels Rear Hub Front hubHand-built w/3- year warranty Velocity Deep V Shimano Tandem 48° Shimano Tandem 48° Front hubHand-built w/3- year warranty Handle bars Shimano Tandem 48° Alloy 27.2 DT stainless steel Hyperglide 9-sp cassetteKalloy Uno Drop or Flat bar Alloy 27.2 DT stainless steel RohloffKalloy Uno Drop or Flat bar Alloy 27.2 DT stainless steel RohloffStore State Store State RohloffStore State Store State Rohloff	Brakes	Trillium Big Squeeze™	Trillium Big Squeeze™		
Rear Derailleur Bar tape Tires Bottom bracketsShimano Deore Black Cork Serfas Kevlar Belted Shimano SealedRohloff 14-speed internal Black Cork Serfas Kevlar Belted Shimano SealedCONVERTIBLE FROM26" wheels Rear Hub Front hubHand-built w/3- year warranty Weinmann ZAC19 DT Tandem 36° DT Tandem 36°Hand-built w/3- year warranty Weinmann ZAC19/Chukker Rohloff Shimano 36°Hand-built w/3- year warranty Weinmann ZAC19/Chukker Rohloff Shimano 36°Component Upgrades FSA Sealed Cartridge Headset \$45 Rear Hub Shimano Tandem 48° Shimano Tandem	Stoker stem	Rodriguez adjustable	Rodriguez adjustable		
Bar tape Black Cork Black Cork Tires Serfas Kevlar Belted Serfas Kevlar Belted Bottom brackets Shimano Sealed Shimano Sealed 26" wheels Hand-built w/3- year warranty Hand-built w/3- year warranty Weinmann ZAC19/Chukker Rear Hub DT Tandem 36° Rohloff Shimano 36° 700c Wheels Hand-built w/3- year warranty Rims Velocity Deep V Rims Velocity Deep V Rear Hub Shimano Tandem 48° Front hub Shimano Tandem 48° Handle bars Kalloy Uno Drop Kalloy Uno Drop or Flat bar Alloy 27.2 Alloy 27.2 Alloy 27.2 Spokes DT stainless steel DT stainless steel Gogs Hyperglide 9-sp cassette Rohloff	Front Derailleur	Shimano Tiagra	None		
Bar tape Black Cork Black Cork Tires Serfas Kevlar Belted Serfas Kevlar Belted Bottom brackets Shimano Sealed Shimano Sealed 26" wheels Hand-built w/3- year warranty Hand-built w/3- year warranty Weinmann ZAC19/Chukker Rear Hub DT Tandem 36° Rohloff Shimano 36° 700c Wheels Hand-built w/3- year warranty Rims Velocity Deep V Rims Velocity Deep V Rear Hub Shimano Tandem 48° Front hub Shimano Tandem 48° Handle bars Kalloy Uno Drop Kalloy Uno Drop or Flat bar Alloy 27.2 Alloy 27.2 Alloy 27.2 Spokes DT stainless steel DT stainless steel Gogs Hyperglide 9-sp cassette Rohloff	Rear Derailleur	Shimano Deore	Rohloff 14-speed internal	CONVEDT	
Bottom bracketsShimano SealedShimano Sealed26" wheels Rims Rear Hub Front hubHand-built w/3- year warranty Weinmann ZAC19 DT Tandem 36°Hand-built w/3- year warranty Weinmann ZAC19/Chukker Rohloff Shimano 36°Hand-built w/3- year warranty Weinmann ZAC19/Chukker Rohloff Shimano 36° Component Upgrades FSA Sealed Cartridge Headset \$45 Rear Hub Shimano Tandem 48° Shimano Tandem 48° Alloy 27.2 DT stainless steel Hyperglide 9-sp cassetteKalloy Uno Drop or Flat bar Alloy 27.2 DT stainless steel Hyperglide 9-sp cassetteKalloy Uno Drop or Flat bar Alloy 27.2 DT stainless steel RohloffFron Hub Site 100 ~ \$400	Bar tape	Black Cork	Black Cork	CONVERI	
26" wheels Rims Rear Hub Front hubHand-built w/3- year warranty Weinmann ZAC19 DT Tandem 36° DT Tandem 36°Hand-built w/3- year warranty Weinmann ZAC19/Chukker Rohloff Shimano 36°Hand-built w/3- year warranty Weinmann ZAC19/Chukker Rohloff Shimano 36°Image: Component Upgrades SA Sealed Cartridge Headset Sear Hub Shimano Tandem 48° Shimano Tandem 48° Shimano Tandem 48° Front hubKalloy Uno Drop Alloy 27.2 DT stainless steel Hyperglide 9-sp cassetteKalloy Uno Drop or Flat bar Alloy 27.2 DT stainless steel RohloffKalloy Uno Drop or stainless steel RohloffKalloy Uno Component Upgrades Stainless steel Rohloff	Tires	Serfas Kevlar Belted	Serfas Kevlar Belted		
Rear HubDT Tandem 36°RohloffFront hubDT Tandem 36°Shimano 36°700c WheelsHand-built w/3- year warrantyRimsVelocity Deep VRear HubShimano Tandem 48°Front hubShimano Tandem 48°Handle barsKalloy Uno DropKalloy Uno Drop or Flat barHandle barsKalloy 27.2Alloy 27.2SpokesDT stainless steelDT stainless steelCogsHyperglide 9-sp cassetteRohloff	Bottom brackets	Shimano Sealed	Shimano Sealed	FROM	
Rear HubDT Tandem 36°RohloffFront hubDT Tandem 36°Shimano 36°700c WheelsHand-built w/3- year warrantyRimsVelocity Deep VRear HubShimano Tandem 48°Front hubShimano Tandem 48°Handle barsKalloy Uno DropKalloy Uno Drop or Flat barHandle barsKalloy 27.2Alloy 27.2SpokesDT stainless steelDT stainless steelCogsHyperglide 9-sp cassetteRohloff	26" wheels	Hand-built w/3- year warranty	Hand-built w/3- year warranty		
Rear HubDT Tandem 36°RohloffFront hubDT Tandem 36°Shimano 36°700c WheelsHand-built w/3- year warrantyRimsVelocity Deep VRear HubShimano Tandem 48°Front hubShimano Tandem 48°Handle barsKalloy Uno DropKalloy Uno Drop or Flat barHandle barsKalloy 27.2Alloy 27.2SpokesDT stainless steelDT stainless steelCogsHyperglide 9-sp cassetteRohloff	Rims	Weinmann ZAC19	Weinmann ZAC19/Chukker		
Component Upgrades700c WheelsHand-built w/3- year warrantyRimsVelocity Deep VRear HubShimano Tandem 48°Front hubShimano Tandem 48°Handle barsKalloy Uno DropKalloy Uno Drop or Flat barHandle barsAlloy 27.2Alloy 27.2SpokesDT stainless steelDT stainless steelCogsHyperglide 9-sp cassetteRohloff	Rear Hub	DT Tandem 36°	Rohloff		
700c Wheels RimsHand-built w/3- year warranty Velocity Deep V FSA Sealed Cartridge Headset\$45 Rear Disc Drag Brake-Rear Hub Front hubShimano Tandem 48° Shimano Tandem 48° Pront hub Shimano Tandem 48° Super Light DaVinci Cranks\$695 Lightweight Spokes/Nipples\$90 Phil Wood Tandem Hubs\$350 Phil Wood Tandem Hubs\$350 SignowHandle bars Seat Posts CogsKalloy Uno Drop Alloy 27.2Kalloy Uno Drop or Flat bar Alloy 27.2Phil Wood Bottom Brackets\$300 White Industries Daisy Hubs\$125 FSA Carbon Handlebars\$250 per rider Custom PaintCogsHyperglide 9-sp cassetteRohloffCustom Paint\$100 ~ \$400	Front hub	DT Tandem 36°	Shimano 36°		
Note wheelsPrand-duilt w/s-year warrantyIIIIRimsVelocity Deep VRear HubShimano Tandem 48°Front hubShimano Tandem 48°Handle barsKalloy Uno DropKalloy Uno Drop or Flat barHandle barsAlloy 27.2Alloy 27.2SpokesDT stainless steelDT stainless steelCogsHyperglide 9-sp cassetteRohloff					
RimsVelocity Deep VIIIRear HubShimano Tandem 48°IIIIFront hubShimano Tandem 48°IIIIIHandle barsKalloy Uno DropKalloy Uno Drop or Flat barHandle barsAlloy 27.2Alloy 27.2SpokesDT stainless steelDT stainless steelCogsHyperglide 9-sp cassetteRohloff	700c Wheels	Hand-built w/3- year warranty			•
Kear FudoShimano Tandem 48°Image: Constraint of tand	Rims	Velocity Deep V		-	•
Handle bars Seat PostsKalloy Uno Drop Alloy 27.2Kalloy Uno Drop or Flat bar Alloy 27.2Phil Wood Tandem Hubs\$350 Phil Wood Bottom BracketsSpokes CogsDT stainless steelDT stainless steelWhite Industries Daisy Hubs\$125 FSA Carbon Handlebars\$250 per rider \$250 per rider Custom Paint	Rear Hub	Shimano Tandem 48°			-
Handle barsKalloy Uno DropKalloy Uno Drop or Flat barPhil Wood Bottom Brackets\$300Seat PostsAlloy 27.2Alloy 27.2White Industries Daisy Hubs\$125SpokesDT stainless steelDT stainless steelFSA Carbon Handlebars\$250 per riderCogsHyperglide 9-sp cassetteRohloffCustom Paint\$100 ~ \$400	Front hub	Shimano Tandem 48°			-
Seat PostsAlloy 27.2Alloy 27.2White Industries Daisy Hubs\$125SpokesDT stainless steelDT stainless steelFSA Carbon Handlebars\$250 per riderCogsHyperglide 9-sp cassetteRohloffCustom Paint\$100 ~ \$400					•
Spear PostsDT stainless steelDT stainless steelFSA Carbon Handlebars\$250 per riderCogsHyperglide 9-sp cassetteRohloffCustom Paint\$100 ~ \$400	Handle bars	Kalloy Uno Drop	Kalloy Uno Drop or Flat bar		-
CogsHyperglide 9-sp cassetteRohloffCustom Paint\$100 ~ \$400	Seat Posts	Alloy 27.2	Alloy 27.2		•
	Spokes	DT stainless steel			•
Seats WTB Speed V WTB Speed V	Cogs	Hyperglide 9-sp cassette	Rohloff	Custom Paint	\$100 ~ \$400
	Seats	WTB Speed V	WTB Speed V		



Accessory Upgrades		
Full Fenders Installed	\$65	
Tandem Dual Kickstand	\$60	
Tamer Suspension Seatpost	\$140	



We can price the bike with any parts that you want. Just let us know what you're interested in and we'll quote it.



LIMITLESS 8-BALL CONVERTIBLE

The Rodriguez 8-Ball is unique in the cycling world. It's a travel bike and a travel tandem all in one. This tandem converts from a bicyle for two right into a bicycle for one by removing the middle of the frame. As if that wasn't cool enough, the entire thing will break down easily to fit into two 26" by 26" flight cases just like one of our travel tandems.

The Rodriguez 8-Ball comes with all the custom sizing you expect from a Roriguez tandem free of charge. The components we use are ready for the stresses of tandem riders and traveling. With 26" wheels the bike easily packs into cases for flying and allows us to build strong, durable wheels for all your tandeming needs.

Just a few months after its unveiling, Willie Weir and his wife Kat came to us about getting a tandem for their tour in Cuba. Willie is a world-class bicycle traveler, columnist and KUOW commentator. He bicycles in places around the world that are obscure and amazing. After hearing about their plan, we decided that the 8-Ball would be the perfect bike for them.

Willie was to go to Cuba first, and tour by himself for an extended period of time. Then Kat would fly in and join him. Our thought was that Willie could just take the 'single' configuration with him, and Kat

TEAM

RODRIGUEZ

could bring the pieces for the tandem conversion with her. This way, they wouldn't have an extra bike to try and store somewhere in Cuba. The plan worked perfectly.

There's no better test for a bicycle design than having someone like Willie and Kat tour where there are no roads, bike shops, or spare parts. The Rodriguez 8-Ball has proven itself to be a traveler's best friend time and time again. I encourage anyone who thinks they would like to travel with a bicycle to consider this versatile design.

The price for a <u>Rodriguez 8-Ball frame/fork is \$4,999</u> for the tandem/single configuration. (Add \$300 for Rohloff version frame). <u>A full 8-ball with components, ready to ride, starts at \$6,999</u>. All 8-Ball frames are built custom sized. Not bad for a travel tandem and a travel single!

We have a couple of suggested parts packages for the 8-balls, mainly for the sake of comparison, but each customer we've built the bikes for uses a different setup.

If you're interested in an 8-ball convertible, give us a call or an email, and we'll provide you with a quote for any parts or features you would like.

Willie Weir and his Wife Kat use their 8-Ball convertible to travel the world and more.

They love the durability, repairability, and flexibilty of the bike. Read more at www.rodcycle.com



Chaos! The New Standard

Isn't it nice to know that you can take your bike into any bike shop and get it fixed?

If they don't have the part to fix your bike, they can easily order it and have it fixed in a day or two? Well, it wasn't always that way. You see, in the 1970's the International Standards Organization (ISO) spent years of painstaking work involving over 30 nations to develop standard sizes, thread pitches and specifications for common bicycle parts like bottom brackets, hubs, freewheels, head sets, etc...

Before the ISO endorsements were made, each country had it's own standards. Even within a country, you could find different standards for different manufacturers. A bicycle made in France used different parts all around than a bicycle made in Italy or the United States. This made life difficult for both the bicycle dealer trying to help a customer, and also for the customer who had purchased a bicycle with standards not common in their area.

While rifling through my 1970's Bicycling magazines, I found an article on this while the standards were still in development, and it brought to mind many situations that are occurring now in our industry today.

While we have always tried very hard to manufacture our bicycles using standard size parts and specifications to make things easy for our customer, many manufacturers are now veering far from the ISO standards in an effort to create what's called 'proprietary' parts. These are parts designed specifically for that particular frame. It can be something as small as the part that holds the rear derailleur to a carbon frame, or something major like a specific bottom bracket that's only available from that manufacturer.

I think people should be aware of proprietary parts as they can make life difficult for the customer, as well as the bike shops trying to help that customer.

Here are a few recent cases of proprietary parts, and 'new standards' issues for your consideration.

Out of business:

What happens if the company quits making the proprietary part, or if the company goes out of business? For two decades, Burley Tandem company sold tandems all around the world. In 2007, Burley Tandem company went out of business. Burley tandems use a proprietary bottom bracket that was only available through Burley (you can see where this is going). We service many of these bikes each year, and have no bottom bracket to offer the customers who own the tandems besides manufacturing one for them. This is very expensive, and most shops don't have a full machine shop in their basement. In my opinion, Burley would've done the thousands of customers who bought Burley tandems a favor by using an ISO endorsed bottom bracket size.

Incompetence:

What if you can't ride your \$6,000 bike because a \$5 part is only available for order directly through the manufacturer? What if the manufacturer doesn't really have a 'service after the sale' policy, or is completely incompetent?

As I write this, we have a bicycle in the shop that probably cost the customer \$6,000 or so about 4 years ago (not bought from us). He shifted into the spokes and broke the small aluminum part that holds the rear derailleur onto the frame. An easy replacement except for one thing. The part on this carbon frame is proprietary to that frame. Not only that frame, but that model of that specific year. The European company that sells the bike in the U.S. won't sell the part to our shop because we're not a XXXX dealer, so it was up to the customer to call them. Since the frames are made in China, and the company is in Europe, it took over a month to get the part to the customer, who then brought it in to our shop only to find out that they had sent the wrong one. Another month went by (so now he's lost the months of April and May) and they finally got him the right part.

This was just one small, inexpensive part that was keeping him off of his \$6,000 bike. The bad news is that his bike has many proprietary crucial parts on it that will possibly not even be available in a few years.

Lifetime Bike:

A lot of customers who come to our store and buy a bicycle expect it to last forever. This is especially true of those who spend several thousand dollars on a bicycle. On the next page are some great pictures of a bike that has lived up to that promise. We see these type of bikes every single day in our repair shop. We serviced hundreds of bicycles while the customer with brand XXXX waited for his \$5 part. I think everyone should consider how easy their bike will be to service down the road when purchasing a bike.

"Talk to me in 5 years"

This is a direct quote from Scott here at the shop to a rep from a components manufacturer that we deal with (we'll call them Z co.). Z co. rep. was in the shop trying to sell us on the new 'standard' bottom bracket size that they were promoting. You see, just because someone calls it a standard doesn't make it one. That might sound confusing, but let me tell you a short story.

Several years back, Z co. tried to get us to adopt their bottom bracket 'standard' (we'll call it YY) for our tandems. I told the rep at the time "YY is not a standard, and I don't perform product testing on my customers". Since we deal directly with most of our customers, we know very quickly if a specification is bad. He told me that other manufacturers had accepted the standard and we were the only hold outs. He was of course, correct, the other guys had accepted the new design, and I'll bet they wish they hadn't (hind sight is always 20/20). He called me a curmudgeon and said that I was "against new technology". We dealt with a few customers who ended up with these bottom brackets and they were indeed inferior to the 'real' standard (way inferior). So inferior in fact, that the company dropped it after just a few years, and moved on to a new 'standard' that was then dropped for even another new 'standard'.

Fast forward to 2009. As the new Z co. rep was trying to sell Scott on the even newer 'standard', and Scott was telling him to talk to him in 5 years, I simply said "5 years ago, you guys told us YY was the new standard, and now you don't even make it anymore". "YY was junk" said the Z co. rep. Although YY was abandoned, YY customers can at least fit a real 'standard' bottom bracket into their frame. When this new 'standard' is abandoned, the frames will not be compatible with an ISO endorsed bottom bracket, and the customers could be faced with the same issue that plagues the Burley tandem owner.

How Can You Know?

If you are like me, and you expect a quality bicycle to provide a lifetime of service, you need to have a guide of how to determine if parts on that bike are going to be available in 25 years. The guy who bought that 'lifetime' bike pictured above got exactly what he paid for.

Things to look for:

1.) I have nothing against proprietary parts, some proprietary parts are a good idea. But, I want to make sure that customers make an educated decision. Any part that is proprietary to one brand of bicycle is NOT a standard. Realize when you purchase a bicycle with proprietary parts on it you're purchasing a bicycle that will most likely not be around forever, and may be difficult to find parts for in a few years.

2.) Just because someone calls a new design a standard, that does not make it a standard. A company can make a design public, call it a standard, and then the industry rejects the design a few years later,

and the so called 'standard' disappears. This is the case with the YY bottom bracket 'standard' that I spoke of earlier.

3.) How long has the 'standard' been widely used in the industry? This is a great way to determine if you will be able to buy a part for your new 'whats-z-ma-jig' head set or bottom bracket in 10 years. If the 'standard' is only a few years old, it would be premature to assume that you will be able to get parts for it in 10 years.

4.) Are major, high-end after market parts manufacturers offering the replacement parts. If companies like Chris King, Phil Wood, White



Jeremy having way too much fun installing a new bottom bracket into a 25 year old Rodriguez bicycle. This bike looks great, and was back on the road a day or 2 after the customer brought it in for service. Thanks to the ISO commission of the 1970's, this bicycle will probably be on the road another 50 years or more.

A \$25 2009 ISO endorsed bottom bracket fits right in to a 1984 Rodriguez bike. What a concept!

This guy bought a lifetime bike in 1984, and that's what he got. The brand XX will be off the road in few more years.



Industries, etc... will invest tens of thousands of dollars into manufacturing to the standard, then there's a good chance you'll be able to get parts in the future. If not, then I would say it will become difficult to repair your bike down the road.

5.) Ask someone who cares. I've been in the industry my whole life, and so have the folks who work here at the shop. The Z co. rep was completely wrong about me. I love new technology as much as anyone, but there has to be a reason for it, and it has to be proven sound before I recommend it to my customers. My customers count on my years of experience to build them a bicycle that is durable, comfortable, and will last a long, long time.

Nothing makes me happier than to see 25 and 30 year old Rodriguez bikes roll in for a yearly service (a lot of these customers name their bicycles). Knowing that the bicycle was purchased with a lifetime of riding in mind, and imagining the places that bike has carried the owner to and from, then, sending it back out for more....that really is what a bicycle should be.

If you want your next bike to be hand-made by people that love bikes and work right here in Seattle, Rodriguez is your next bike. If you want your next bike to be comfortable, and designed to last you a lifetime of cycling, visit us today. 206.527.4822

That's the big story, and thanks for reading -Dan

You must be Mr. Rodriguez?

This is a question I hear a lot. Actually, I'm not Mr. Rodriguez, my name is Dan Towle. I have been the owner of R+E Cycles for 18 years now. Before that, I worked for Angel Rodriguez as the Service and Assembly manager way back in the 1980's.

Angel was a very outgoing, well-known personality in the local Seattle biking scene. He was a kind of 'cycling ambassador' representing R+E Cycles. He wrote books, and did a lot of speaking engagements. I spend a lot of my time behind the scenes here in the company, and ended up working in every area of the store at some time or another throughout every season. Scott, our manager, thought it was time to fill you all in on who I am and what I do.

Back in 1993, my wife and I, along with one other business partner, purchased R+E Cycles from Angel Rodriguez. Our business partner, who ran the sales department., left the company five years ago. My wife does all of the accounting work, and I work in the shop just about every day. I write the newsletters, web site, and all other materials related to the shop, answer the store e-mail, design and help write the software we use for all aspects of the business, and maintain the network of 20 or so computers. A book could be filled with all of the mundane details of everything I do here, but suffice it to say that I am kept very busy. I love to work on the sales floor, but time constraints only allow limited time for it. My favorite place in the shop to work is the repair department, so I often sneak off to assemble or overhaul a bike.

I try to keep my focus on improving our products and services for our customers. After all, without the support of customers, a small business like ours would never exist.

I'm not as outgoing or well-known as Angel outside of the store, and you probably won't find me giving a speech at an industry trade show anytime soon. That's because I run the store in a different way than he did. I enjoy the day-to-day interaction with customers and their bikes. The current spotlight really belongs on the entire operation and all of the talented people that I am blessed to be working with.....all of whom share the same love of bicycles as myself. The spotlight also belongs on the customers who choose us as their bike shop, and keep sending us their friends. They are the R+E Cycles



This is me now Photo courtesy of Dan Schlatter, Puget Sound Business Journal In 2006, The Puget Sound Business Journal wrote an article on the store and myself.



This was me then Photo courtesy of my mom. In 1970 something, I built this chopper out of a 'bike in a bucket' that I bought from a friend for 50 cents.

'cycling ambassadors' of today.

All in all, owning a bike shop is much more work than I could have ever imagined, but more fun as well. My hat's off to Angel and anyone else who has put in the kind of effort it takes to make a go of it.

THE TIDE HAS TURNED If you would have asked me 20 years

back about the future of bicycle frames

and the materials used to build them, I would've told you that titanium would be the main material used to build bicycles by the year 2000. It seemed that it was the perfect answer for the rider that wanted a smooth riding bike like a steel frame, and wanted the light-weight of aluminum or carbon fiber. The only drawback was the price. My thinking was that titanium would eventually drop in price and heavy steel frames would finally meet their match.

TITANIUM Well, something got in the way of that prediction. Steel got much stronger, and therefore, much lighter. Steel actually got so light, that we can build an S3 steel frame as light, or lighter than any titanium frame (unless we build a wet noodle ti frame), and it still comes in a lot less expensive. Titanium is so springy, that it is possible to build it lighter, but then the ride really suffers. For these reasons, we really saw no sense in offering titanium frames in the Rodriguez line-up.



Some customers want titanium for

other reasons than weight. Some people like the look of ti, or don't want to have to protect a paint job, and are willing to pay a bit more for that convenience. So, for 2012, R+E Cycles is proud to offer Rodriguez titanium custom frames.

A few winters ago Dan P. (our machinist) made all of the appropriate fittings for the welding equipment to enable ti welding. We've opened the frame shop for titanium frame repairs (yes, titanium breaks just like other bikes) and we've performed several ti frame repairs already on vari-

ous brands of bikes.

Our ti frames are built with all of the attention to detail and precision that you've come to expect in a Rodriguez frame.



Titanium is an addition to our offerings, and won't replace any of the steel frames we make. So, if you're looking for extreme light weight,

you'll still want to be looking over the Rodriguez S3 frames. But if you are looking for titanium, you can now come on over to R+E Cycles and have your ti frame built in Seattle with the care and attention to fit and service that we strive to achieve with every bicycle we make.

> \$2,999 Custom ti frame with ENVE fork \$3,399 Custom ti frame, super-light, with ENVE fork \$6,999 Custom ti tandem frame w/custom fork S&S coupling travel option available as well. See Travel Page.



odríguez

Black Script

Rodríguez

White Script



Chrome Script



Black w/Gold Outline



White w/Chrome Outline



Retro White w/ Chrome Ouline



Retro Blue w/ Gold Outline



Retro Black w/ Gold Outline



Retro Red w/ Gold Outline

For more information and color photos visit us on the web!

WWW.RODCYCLE.COM

STOCK PAINT SCHEMES



All of our bikes and tandems include your choice of four stock paint jobs free of charge. Custom paint jobs are also offered for an additional \$100 to \$400 depending on the number of colors and design complexity. See the Paint services section of our website to see all of the custom colors that we stock.



<u>Rodriguez Standard</u> <u>Decal Options</u>

To compliment your paint job we offer 9 different decal options to choose from at no additional cost.

Please see the previous page for stock Rodriguez decal options.

For more information and color photos visit us on the web!

WWW.RODCYCLE.COM

How to order a Rodriguez Bicycle

If you live in our area and can make it to Seattle call us at 206-527-4822 to set an appointment, or send us an e-mail at sales@rodcycle.com

Steps for purchasing a Rodriguez from outside the State of Washington:

- More detailed information is available in the FAQ section of our web site
- First a bicycle fitting is performed on the rider (see Fit Instructions next page)
- The fitting information is then sent, e-mailed, faxed, or called in to us along with bike interests (see below)
- After fit information is received, we can recommend a size of frame for the best fit
- Fill out the 'Which bike are you interested in?' form and send it in with your fit measurements

(At this stage we usually will exchange several e-mails, phone calls etc... because we really like to give personalized service)

- After we've decided on fit and the model that works, a 50% deposit is paid and we start the bike
- We charge you shipping and handling as follows (insurance included):

Inside the Continental U.S.

We charge you \$250 shipping and handling to your doorstep for a regular bike.

We charge you \$450 shipping and handling for a standard tandem.

We charge you \$125 shipping and handling for a S&S coupled travel single bike.

We charge you \$250 shipping and handling for a S&S coupled travel tandem.

See our FAQ page, or shoot us an e-mail if you have any questions regarding a long distance order. We sell about 22% of our bikes to out-of-state customers, and each customer is different. We can address any individual concerns that you may have about ordering a bicycle that you haven't seen yet.

Custom Bicycles and Tandems:

You'd like a bike, but you don't see a model that you want in our catalog? In the event that you would like to order a completely custom bicycle, we do a lot of that also. Simply fill out the fit form(s) for the rider(s) and just let us know what type of custom bike you're interested in. We've been a custom builder since 1973, so chances are that we have already built something like the bike of your dreams. It can then be faxed to us at 206-527-8931 or sent to us at R+E Cycles • 5627 University Way NE • Seattle, WA 98105

Custom Paint:

We keep about 40 colors in stock and can custom order any color that you'd like. After we've had a chance to discuss your preferences, we will work with you on color and paint design 'one on one'.

Rodriguez Bicycle Fitting Instructions. Follow the instructions below and fill in the measurements on page 43.

FITTING INSTRUCTIONS

If you own a metric tape measure you can take the measurements in metric. If not, don't worry about it, we will convert the numbers for you.

To perform the fit you will need a partner, a tape measure, and a rigid ruler or carpenter's square. The measuring needs to be done in bare feet or light socks while holding your body erect.

1.) INSEAM: While standing with your feet about 2 inches apart pull the ruler firmly up into your crotch, keeping one hand in front and one in back. Have your partner make sure the ruler is level and record the distance from the top of the ruler to the ground in inches (or centimeters if you have a metric tape). If using a carpenter's square do all measuring against a wall to maintain level on the square.

<u>2.) THIGH:</u> While kneeling with your knees about 5 cm apart, follow the same procedure as for the inseam measurement.

<u>3.) FOOT LENGTH:</u> Position your heels against the wall and measure the distance in centimeters from the wall to the end of the large toe.

<u>4.) TORSO:</u> This is the reverse inseam measurement. Hold the ruler level against your crotch and have your partner measure the distance from the ruler to the top of your manubrium (This is the "V" shaped soft area below your Adam's apple. The measurement will be to the bottom of "V".) This is easy to do if your partner hooks the tape on the bottom edge of the ruler and subtract the width of the ruler before the measurement is recorded.

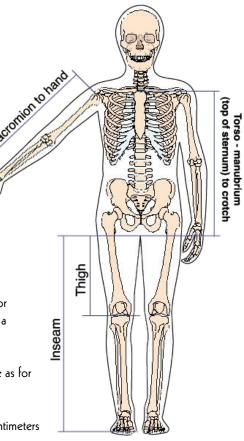
5.) <u>ARM</u>: With the ruler held the way an archer would grip a bow, hold your arm at about a 45 degree angle extended out to the side. You partner will measure from the ruler to the edge of your shoulder.

<u>6.) SHOULDER WIDTH:</u> Measure the distance from the edge of each shoulder from acromion^{*} to acromion^{*}.

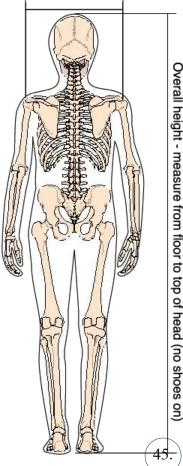
* The edge of your shoulder is marked by the acromion. To find the acromion, let your arm hang down at your side. With the other hand, feel down the side of your neck and along the top of your shoulder. Just about where the top of your shoulder ends and your arm begins, you will feel a bony point. This is your acromion. Check to make sure that you have found the right spot by continuing to feel the point with your finger while you move your arm around. You will feel that this is the point where the movement of your arm originates. Remember to subtract the width of the ruler before recording the measurement.

7.) YOUR HEIGHT

8.) YOUR WEIGHT



Shoulder width acromion to acromion



EXISTING BIKE NUMBERS:

If you are currently riding a bike that you like, or dislike, it will be helpful if we know the current fit measurements that you are used to. If you really like, or dislike, your current bike we will be discussing all of that via e-mail or phone before we set up your new bike.

1.) Seat tube - along the angle of the seat tube measure from the center of the bolt that holds on the cranks to the top of the tube that the seat post is inserted into.

2.) Seat height - along the angle of the seat tube measure from the pedal in it's lowest position to the top of the seat.

3.) Reach to bars - measure from the center of the seat post where it attaches to the seat to the center of the handlebars. For this measurement hold the tape level to the ground.

4.) Seat to ground - measure from the top of the seat to the ground. Hold the tape measure perpendicular to the ground.

5.) Bars to ground - measure from the top of the bars to the ground. Hold the tape measure perpendicular to the ground.

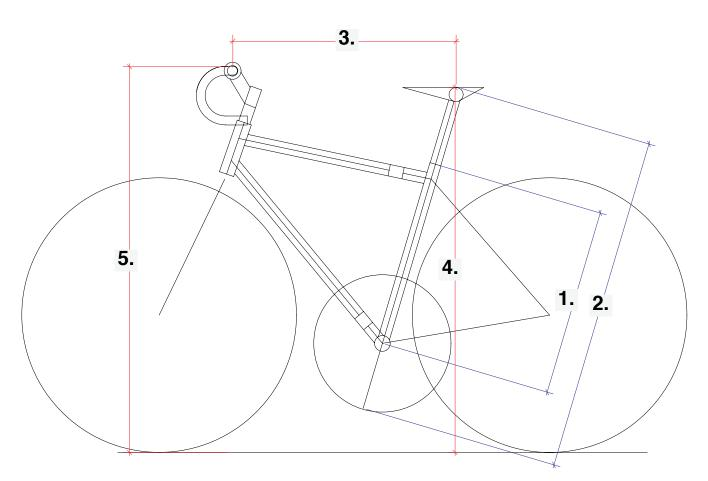
DON'T WORRY:

Once the fitting numbers have arrived, that's just a beginning, so don't worry that we might build you the wrong size based on a mistaken measurement.

When you perform your own fitting numbers, expect that we'll have some questions for you once we've received the numbers. We've been fitting and building bicycles a long time, so we're used to looking over numbers and analyzing them. Very often, we will ask you to take one or more of the measurements again to clear up any discrepancies.

Some people have had a professional fitting done at a shop for their existing bike and they have the measurement print out. If this is something you have, feel free to send it along as a guide for us to compare.





Rodriguez Bicycle Order Form

Date		Filling in this form is not
Your Contact Information:		a commitment.
Name		 Complete this page and the next page to start the order process.
Phone		
E-mail		2.) You can mail, fax or e-mail the information to us.
Address		3.) We will contact you via e- mail to firm up all of the details
City/St/Zip		and clear up any questions that you (or we) may have.
FITTING NUMBERS:		
1.) INSEAM:	2.) THIGH:	
3.) FOOT:	4.) TORSO:	
5.) ARM:	6.) SHOULDER:	
7.) HEIGHT:	8.) WEIGHT:	
CURRENT BIKE NUMBERS:		
1.) Seat Tube	2.) Seat Height	
3.) Reach to bars	4.) Seat to ground	
5.) Bars to ground		
What do you like or dislike about your existing bike?		
		(47)

Sizing is serious business at Rodriguez Bicycles.

If a bike doesn't fit right, it's not going to be ridden. A bike not ridden is a very sad bike. Our efforts here at Rodriguez Bicycles to prevent the creation of very sad bikes has been nonstop since the 1970's. This year, we've come up with our best solution ever!

Along with the development of the NEXT fit[™] software system (see our web site for more info) came the realization that if we could fit 90 to 95% of our customers if we built our Rodriguez bicycles in 18 sizes instead of just 10. With the improvements in our frame shop, we no longer have to batch similar size and types of bicycle together when we manufacture them. This enables us to build 18 production sizes as easily as we could build 6 sizes (like most manufacturers).

For 2012 we will be offering 18 production sizes in addition to our custom offerings. The improvements don't end there, though. Our new manufacturing method smooths out things in our paint shop as well. This allows us to offer more choices in paint and decals at no extra charge. Any production bike can be painted one of 4 paint jobs, with your choice of 5 different decal styles (of course custom paint is still an option as always). See the web site for decal and paint options.

How about that? 18 sizes, 4 colors, and 5 different decal options, for every production bike we make (exception of the Limited), and no upgrade charges? Add to this the NEXT fit[™] system of fitting, and you've got the best lineup we've ever offered!

Which bike are you interested in	<u>n?</u>
What type of long and short ter	rm goals do you have for this bike?
This form just gives us a basic idea of the bike and its uses. We will be	MOST MANUFACTURERS ONLY OFFER 5 OR 6 SIZES
contacting you with more questions and suggestions after receiving this form.	
This form does not complete an order, it	
just lets us know you're interested and would like to talk further.	
Therefore Deer	AT RODRIGUEZ, WE OFFER 18 PRODUCTION SIZES PLUS CUSTOM 9L 9S 85 8L 7L 75 6L 6S 5L 5S 4L 4S 3L 3S 2L 2S 1L 1S
Thanks Dan	



That's a lot of writing and I didn't even get it all in!

That's OK, there's plenty to read on the website.

I look forward to the 2012 season because our shop is running smoother and more efficient than even Angel Rodriguez could've ever imagined back in 1973.

Thanks for reading and I hope that the 2012 season is as fun as the last seventeen have been!

About Team Rodriguez

Looking through our catalog, you may have noticed that Team Rodriguez is a diverse team.

Every winter, a few different organizations approach us about team sponsorship. Some shops and manufacturers give extra service to people that race. We've come to realize that our team is really our customers. Some of our customers are racers, but lots of them are not. Those customers who don't race are just as vital to our existence as those who do. Why not give that "stop everything and help out" service to all of our Rodriguez customers that support our us?

Every single day a new customer comes in the shop and tells us that a friend sent them. Throughout this catalog, you'll see short profiles on just a few of our customers that we consider a big part of Team Rodriguez.

Thanks for making our jobs so much fun! -Dan



For more information and color photos visit us on the web!



Winter at R+E Cycles







SINCE 1973 5627 University Way NE Seattle, WA 98105 206-527-4822 Fax 206-527-8931

Jawww.rodcycle.com